1 Manuscript - Preprint v3 - Grunt structure and human-pig relationship

1 The use of pigs vocalisation structure to assess the quality of

2 human-pig relationship

3 Authors

4 Avelyne S Villain* [1,2], Carole Guérin [1], Camille Noûs [3], Céline Tallet* [1]

5

6 Affiliations

- 7 [1] PEGASE, INRAE, Institut Agro, 35590 Saint Gilles, France
- 8 [2] Behavioural Ecology Group, Section for Ecology & Evolution, Department of Biology,
- 9 University of Copenhagen, 2100, Copenhagen Ø, Denmark
- 10 [3] Cogitamus laboratory, 75000 Paris, France
- 11 * Corresponding authors : avelyne.s.villain@protonmail.com, celine.tallet@inrae.fr

12 Key words

Positive handling, Acoustic communication, Emotions, Mood, Behaviour, Welfare, Interspecificinteractions.

15 Abstract

16 Studying human-animal interactions in domestic species and how they affect the establishment of a 17 positive Human-Animal Relationship (HAR) may help us improve animal welfare and better 18 understand the evolution of interspecific interactions associated with the domestication process. 19 Understanding and describing the quality of an HAR requires information on several aspects of the

2 Manuscript - Preprint v3 - Grunt structure and human-pig relationship

20 animal biology and emotional states (social, spatial and postural behaviours, physiological and cognitive states). Growing evidence shows that acoustic features of animal vocalisations may be 21 22 indicators of emotional states. Here, we tested the hypothesis that vocal structure may indicate the quality of HAR. At weaning, 30 piglets were positively handled by an experimenter who talked to 23 and physically interacted with them three times a day, while 30 other piglets only received the 24 25 contact necessary for proper husbandry. After two weeks, we recorded the behaviours and 26 vocalisations produced in the presence of the static experimenter for five minutes. We repeated this 27 test two weeks later, after a conditioning period during which human presence with additional 28 positive contacts was used as a reward for all piglets. We hypothesized this conditioning period 29 would lead to a positive human-piglet relationship for all piglets. As expected, piglets that were positively handled at weaning expressed a higher attraction toward the experimenter, and, after the 30 conditioning, piglets that were not positively handled at weaning expressed a similar level of 31 attraction than the positively handled ones. Piglets positively handled at weaning produced shorter 32 33 grunts than the other ones, regardless of the context of recording, which may indicate a more positive affect. During reunions with the static experimenter, a more positive HAR was associated with a 34 35 decrease in vocal reactivity to human proximity. However, during reunions with the experimenter providing additional positive contacts and over the conditioning, proximity to the human 36 37 systematically triggered shorter and higher pitched grunts, indicator of positive a emotional state. 38 Results first show that changes in vocal structure are consistent with indicators of positive states in 39 the presence of a human. Second, these changes are stronger when the human positively interact with 40 the piglets, supposedly emphasizing a higher positive arousal state during these interactions. We 41 show that vocalisation structure may be a promising indicator of the quality of human-pig 42 relationship.

43 Introduction

The process of domestication was conducted to shape physiology and morphology of domestic 44 animal species, but also their behaviour. It notably has shaped interspecific interactions between 45 46 human and non-human animals, by improving animals' capacity to use human signals to adapt their 47 behaviour both decreasing fearfulness toward humans and increasing attention toward humans (Mignon-Grasteau et al., 2005). In farms, the relationship that domestic animals form with humans is 48 49 important for animal welfare. Therefore, studying human-animal interactions and their consequences 50 to understand the mechanisms of emergence and maintenance of a positive human-animal relationship (HAR) directly applies to welfare (Rault et al., 2020). Animal welfare consists of three 51 52 major aspects: the ability of an animal to control its mental and physiological stability (Broom,

3 Manuscript - Preprint v3 - Grunt structure and human-pig relationship

53 2011), the decrease of experiencing negatively perceived contexts and the increase in experiencing 54 positively perceived contexts and species-specific behaviors (Peterson et al., 1995; Weerd & Day, 2009). A positive HAR is thought to be established through repeated positive interactions between 55 the human and the non-human animal. Some of the mechanisms involved in this process are: 56 accumulation of positive experiences through positive associative learning, modifications of 57 58 cognitive biases, shaping expectations from the non-human animal toward the human. A positive 59 HAR can be appreciated through behavioural and physiological measures, for example by assessing 60 the expression of positive emotions [reviewed in (Rault et al. 2020)]. Several behavioural measures 61 may help to define a positive HAR such as: short latency to approach and spatial proximity (Boivin 62 et al., 2000; Schmied et al., 2008), body postures (Villain, Lanthony, et al., 2020) or play behaviour (Jerolmack, 2009). Contacts from a human such as stroking, may induce changes in body postures 63 64 and exposition of body areas by the animal to the human, supposedly vulnerable [central neck area in 65 cattle (Schmied et al. 2008), abdominal area in pigs (Rault et al., 2019)]. Such grooming solicitation 66 may be markers of engagement, trust and motivation to interact with the human. In most cases, these behaviours are similar to those shown during intraspecific socio positive interactions, although there 67 68 are some species specific behaviours [e.g., dog vs. wolf (Gácsi et al., 2005)]. Vocal behaviour may 69 also help defining the quality of an HAR. First, some vocalisations type have been associated with 70 positive interactions with humans, for example the cat – human communication : purring is thought 71 to be derived from mother pup communication during nursing and is observed associated with care 72 solicitation from humans; meowing, which is not observed during intra specific interactions is 73 thought to emerge from associative learning during cat – human interactions (Brown & Bradshaw, 74 2014). This shows that HAR may elicit specific vocalisations from the non human animal toward the 75 human. Second, vocalisation structure is known to carry markers of the emotional states in several 76 bird and mammal species (Briefer, 2012, 2020) and markers of emotional valence (positive versus 77 negative) has been studied in domestic farm animals [reviewed in Laurijs et al. (2021)]. Since positive or negative HAR is likely to affect the emotional state of animals, it is likely that it may be 78 79 reflected in the structure of the produced vocalisations.

80 In pigs, diversified evidence attest the possibility of a positive HAR. Animals may be handled by humans providing regular additional positive contacts, leading to the expression of a positive 81 82 perception of humans, with evidence from behavioural and physiological studies. Cognitive bias tests 83 showed a positive judgment bias in piglets that had received gentle contacts with humans (Brajon et 84 al., 2015b). Pigs may recognise a human providing positive contacts compared to an unfamiliar one and adapt their behaviour accordingly (Brajon et al., 2015c). Pigs may be sensitive to human voice 85 86 and respond accordingly (Bensoussan et al., 2019, 2020). Pigs vocalisations are diverse and linked to 87 their emotional states, attested by the use of positive or negative call types (Briefer et al., 2019, 2022;

4 Manuscript - Preprint v3 - Grunt structure and human-pig relationship

88 Tallet et al., 2013). In addition, even within a call type, spectro-temporal changes are closely related to the valence or the arousal a situation may trigger for the animal. For example, the grunt, a contact 89 90 call, is used in various contexts and is now known to be a flexible call. Positive situations have been associated with shorter grunts compared to negative ones (Briefer et al., 2019, 2022; Friel et al., 91 92 2019), as well as higher formants (which are frequency peaks containing more energy than others) and a lower fundamental frequency during positive situations (Briefer et al., 2019, 2022). Grunt 93 94 structure may also change according to the arousal of a negative situation: the higher the arousal in 95 the negative state the higher the frequency range and bandwidth (Linhart et al., 2015) and the longer 96 (Puppe et al., 2005) the grunts. Variation in grunt spectro-temporal structure in positive situations of 97 different arousal is still unknown.

98 In order to determine to what extent vocalisations structure could be used as non invasive indicator 99 of the quality of human-pig relationship, we tested whether varying the degree of familiarity and the quality of the human-pig interactions could modulate the spectro-temporal structure of vocalisation, 100 101 through the vocal expression of emotional state. Because it was suggested to study vocal markers of emotions within the same call type (Briefer, 2020) and because grunts are the most commonly 102 produced call in various contexts, we studied the spectro-temporal structure of grunts. We predicted 103 that if grunts reflect the quality of the human-pig relationship, then 1. A period of positive handling 104 given by a human should modulate piglets vocal expression in presence of the human, leading to 105 grunts exhibiting markers of positive states (higher pitched and shorter grunts), 2. Spatial proximity 106 107 toward the human should influence the spectro-temporal structure of grunts (higher pitched and 108 shorter grunts).

109 Methods

110 Ethical note

The study was approved by the ethic committee CREEA and received the authorization no. APAFIS#17071-2018101016045373_V3 from the French Ministry of Higher Education, Research and Innovation. UE3P, where the experiment was carried out, is an experimental unit authorized by the French Ministry of Agriculture to breed animals for experimentation under the number D35-275-32. This authorization includes a derogation to follow the directive 2008/120/EC relative to the protection of piglets and its regulations.

5 Manuscript - Preprint v3 - Grunt structure and human-pig relationship

117 Subjects and housing conditions

118 Sixty weaned female pigs (in two replicates from January to April 2019), *Sus scrofa domesticus*, 119 bred from crosses between Large White and Landrace females and Piétrain males were used for this 120 study from 28 to 62 days after birth. Animal housing and experiments took place at the experimental 121 unit UE3P (UE 1421, INRAE France).

One piglet had to be excluded from our sample size to receive care/medication due to health issues independent from the experiment. From weaning at 28 days of age, piglets from the same litter and having similar weight (<1 kg difference) were housed by three in a 1.2 x 1.3m pen on plastic duckboard. Wooden panels were used to visually isolate pens. One metal chain per pen was used for enrichment. Food and water were available *ad libitum*. Artificial lights were turned on from 8:00 to 17:00 and temperature was maintained between 26 and 27 °C. The experiment was carried out in two replicates and two identical rearing rooms were used (5 pens per room per replicate).

129 <u>Treatment: positive handling at weaning</u>

From day 28 (day of weaning) to day 39 of life, piglets were separated into two groups that experienced a different post-weaning period as follows:

Non positively handled piglets (H piglets): Control piglets from 10 rearing pens, housed in the
same room, received the minimal amount of daily contact with a stockperson (a 1.70m tall male who
did the feeding, cleaning and health checkups). The stockperson wore a dark green shirt and pants
and brown shoes.

136 - Positively handled piglets piglets (H+ piglets): Experimental piglets from the 10 other rearing pens, housed in another room, received the same daily care given by the same stockperson as for H 137 138 piglets. They additionally received repeated sessions of additional human contacts. Each pen of three piglets received 29 sessions of 10 minutes, from day 28 (weaning) until day 39, occurring five days a 139 week. Three sessions per day were performed (except on the day of weaning during which only two 140 were done with a two-hour break in between). Each session took place in the rearing pen and the 141 142 order of the interventions in the pens was balanced across days. The handling procedure, using gentle 143 tactile contacts is described in supplementary material of Villain et al. (2020) and was similar to Tallet et al. (2014). Two experimenters performed these sessions (both women, both between 1.70-144 145 1.73 m tall, with a balanced number of pens attributed to each of them). The experimenters wore the 146 same blue overalls and green boots each time they interacted with the piglets. The experimenters tried to imitate each others behaviours (remote video monitoring) to decrease variability. 147

6 Manuscript - Preprint v3 - Grunt structure and human-pig relationship

This intense period of additional positive contacts for half of the piglets after weaning constituted the treatment of positive handling at weaning: positively handled piglets are referred to as H+ piglets and non positively handled piglets are referred to as H piglets to describe the early experimental treatment they experienced regarding a human, prior to the conditioning.

152 <u>Conditioning: sessions of additional positive contacts with</u>

153 (un)familiar human

The conditioning took place between day 42 and 62 of age and lasted twelve days, with two trials per day and at least three hours between trials on the same day. Piglets were habituated to the test room for 10 minutes, by pen, two days before the start of the conditioning. All piglets (H and H+) were subjected to the same conditioning. The experimental design of the conditioning is already published in an article dedicated to the study of anticipatory behaviour (Villain, Hazard, et al., 2020).

Briefly, all piglets were individually trained to learn to associate two different stimuli with the 159 160 arrival of two different (pseudo)-social partners: either two pen mates (partner = Conspecifics) or a familiar human (partner = Human). When entering the room, the piglets and the partner(s) would 161 162 remain in the room for two minutes. Specifically, when the human was the partner, the human entered, sat on a bucket and positively interacted with the piglet for two minutes, in the same manner 163 164 as additional contacts was provided to the H+ piglets during the previous period (see above section) (figure 1). Therefore, at the beginning of the conditioning phase, H+ piglets were already familiar 165 with the human, whereas H piglets were unfamiliar with the human and only became familiar during 166 167 the conditioning.

The same sessions occurred in both treatment groups (H and H+). It was thus excepted that, at the end of the conditioning, all piglets would be familiar with the human, but with a different degree in H+ and H- piglets, due to a different time of exposure (H+: period of positive handling at weaning + conditioning, H: conditioning only) sisting of reunions with social partners were not studied here because they were part of an analysis on vocal expression of positive anticipation reported earlier (Villain, Hazard, et al., 2020).

For every second trial, the two-minute reunions with the human were analysed by the same person:
trials number 2, 4, 6, 8, 10 and 11 (see behavioural analyses section).

7 Manuscript - Preprint v3 - Grunt structure and human-pig relationship

176 Standard Isolation/Reunion Tests with a static and silent human

At 40 or 41 (before conditioning) and then 63 or 64 (after conditioning) days of age, piglets were subjected to a standard Isolation/Reunion test in order to assess their perception of the human. The test consisted of two phases. The piglet was brought individually in a trolley to the experimental room. It was left alone for five minutes, which defined the 'Isolation' phase. Then, the human entered the room, remained stand up for 30 seconds and they sat on a bucket, remaining silent and not moving for 4.5 minutes (figure 1).

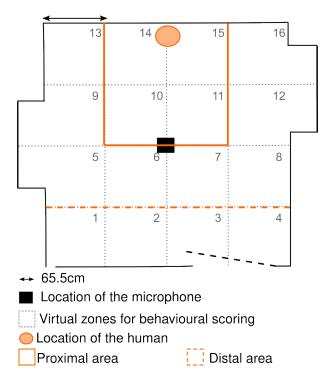


Figure 1: Design of the room used during the Isolation/Reunion tests and the additional positive contacts sessions of the conditioning. The room was split into 16 virtual zones. A proximal area (zones 10, 11, 14, 15) and a distal area (zones 1, 2, 3, 4) were defined, suing the location of the human as reference. Behavioural monitoring and analyses

Sessions and tests were recorded using a camera (Bosh, Box 960H-CDD) and behaviours were scored *a posteriori* on videos using *The Observer XT 14.0* (Noldus, The Netherlands) software. The room was split into 16 virtual equally-dimensioned zones to assess the mobility and exploratory behaviour of the piglet. A proximal area, around the human was defined by merging four zones, a distal area was defined merging the four most distant zones from the human (figure 1).

The behaviours scored during the reunion of the Isolation/Reunion test and the sessions of additional positive contacts of the conditioning are available in table 1. Every time the shoulders of the piglet crossed a zone, a zone change was scored. Looks and watching behaviours were scored as point events, all other behaviours were scored as state events. Behavioural scores were then calculated to quantify global responses (see below)

8 Manuscript - Preprint v3 - Grunt structure and human-pig relationship

Table 1: Ethogram.

Behaviour	Description
Nb zones crossed ^{1,2}	The number of times the piglet crossed a virtual zone
Nb approaches H ¹	Number of times the piglets entered the proximal area
Time watching H ^{1,2}	The amount of time the piglet spent watching the human
Latency to contact H ^{1,2}	The latency to the first contact of the human by the piglet
Nb looks toward H ^{1,2}	The number of times the piglet turned its head toward the human
Nb looks at walls and doors ¹	The number of times the piglet looked at walls and doors
Time watching walls and doors ¹	The amount of times the piglet watched walls and doors
Time in proximal area ^{1,2}	The amount of time the piglet spent in the proximal area
Time in distal area ^{1,2}	The amount of time the piglet spent in the distal area
Time in contact H ^{1,2}	The amount of time the piglet investigated the human
Time investigating floor ^{1,2}	The amount of time the piglet investigated the floor
Nb contacts H ²	Number of times the piglet was in contact with the human (initiated by the piglet or the human)

¹: Scored during reunions of Isolation/Reunion tests. ²: Scored during reunions of conditioning sessions

193

194 Acoustic monitoring and analyses

Vocalisations were recorded with an AKG C314 microphone placed in the center of the room and 195 196 one meter above the ground, connected to a Marantz MD661MK2 recorder. Vocalisations produced 197 during each phase of the trial were manually annotated according to vocal type (grunt, squeal, bark, 198 scream and mixed calls (Kiley, 1972)), after visual inspection of spectrograms using the 'Annotate' 199 function of the Praat software (Boersma & Paul, 2001), version 6.0 from http://www.praat.org/. 200 Checking the occurence of each call type in the several contexts of the study, we confirmed that 201 'grunt' was the call type used in all contexts and by most of the piglets in each context. So only the 202 spectro-temporal structure of grunts was further analysed. For information, a table of the number of 203 each call types recorded in each context as well as the number of individuals involved in the count is 204 presented in the electronic supplementary material. We could not conduct a robust statistical analysis 205 on call type utterance, due to the rarity (per subject and tests) of other vocalisations than grunt. (table S5). 206

207 A spectro-temporal analysis was performed with custom-written codes using the Seewave R package (Sueur et al., 2008) implemented in R (R Core Team, 2015). We first studied the spectral 208 209 properties of the remaining background noise of the experimental room (electric noises and remaining low frequency noises from the rest of the building), using 20 examples of 0.5 second 210 fragments. Since the first quartile (Q25) of the normalized spectrum of the background noise was 211 250Hz and the grunts are low frequency vocalisations, we decided to remove all frequencies below 212 213 200Hz in order to focus on the most relevant frequencies, using a 0.2-8 kHz bandpass filtering ('fir' function). As a consequence, all results presented in this study are on a 0.2-8kHz frequency range 214

9 Manuscript - Preprint v3 - Grunt structure and human-pig relationship

215 and no conclusions on possible frequency components of grunts below this 200Hz threshold can be drawn here. To measure grunt duration, a 5% to maximal amplitude threshold was used ('timer' 216 217 normalisation, the following spectral parameters were calculated using the function). After 'specprop' function (FFT with Hamming window, window length = 512, overlap = 50%): mean 218 219 (O50), first (O25) and third (O75) quartiles, interquartile range (IOR), centroid and standard 220 deviation (all in Hz). The grunt dominant frequency (in kHz) was also calculated ('dfreq', 50% overlapping FFTs, window length = 512), which is the mean over the grunt duration of the 221 222 frequencies of highest energy of each window. Frequency peaks were detected and the minimal and 223 maximal peaks were kept as descriptors ('fpeaks' function, window length = 512, peak detection threshold = 10% of the normalized amplitude). Measures of noisiness and entropy of the grunts were 224 225 assessed using: Shannon entropy (sh), Spectral Flatness (Wiener entropy, sfm) and Entropy (H) [combining both Shannon and Temporal envelop entropy, length = 512, Hilbert envelop). Two vocal 226 scores were used: the logarithm of grunt duration and a built-in spectral vocal score with all spectral 227 228 parameters (see below). A table describing mean and range of variation of each acoustic parameter in 229 the relevant contexts of the study is available in the supplementary material (table S4).

230 Statistical analyses

231 Behavioural and vocal response scores

232 All measures extracted from videos or sound analysis are named parameters throughout the text. 233 The symmetrical distribution of parameters (behavioural on the one hand and acoustic on the other 234 hand) was visually inspected, and linear transformations were computed when necessary to reach 235 symmetrical distribution (see tables 2, 3, 4). When this criteria was reached, Principal Component 236 Analyses (PCA, one for the behavioural analysis and one for the spectral acoustic analysis) were 237 performed using several parameters to build scores ['dudi.pca' function from 'ade4' R package 238 (Dray & Dufour, 2007) and 'inertia.dudi' function to extract the loadings]. These scores were then 239 used as statistical variables. Indeed, PCAs are generally used to reduce the number of variables included in statistical models. It also generates quantifiable global descriptors of behaviours or 240 acoustic structure, since correlated parameters usually load on the same PC (McGregor, 1992). All 241 242 PCs having an eigenvalue above one were kept and constituted response scores of behavioural ('ReuPCs' and 'CondPCs' in table 2 and 3 respectively) and vocal ('VocPCs', table 4) parameters. 243 Only the duration of grunts was kept separated from the spectral parameters to keep it as a temporal 244 245 parameter.

Table 2: Percentage of explained variance and relative loadings of parameters on PCs, following the Principal

Component Analysis computed on the behaviours scored during the reunion of the Isolation/Reunion test. The first three PCs, having an eigenvalue above 1, constituted three behavioural scores: ReuPC1, ReuPC2, ReuPC3. Parameters that explain the most each PC are bolded (|loading| > 0.4).

	ReuPC1	ReuPC2	ReuPC3
Cumulative variance explained %	38.3	60.8	74
Nb of zones crossed (sqrt)	24.177	-55.843	-0.435
Nb approaches H (ln)	47.748	-30.163	0.578
Time watching H (ln)	-52.914	-7.422	25.585
Latency to contact H (ln)	-64.232	-0.464	1.688
Nb looks toward H (sqrt)	-7.787	-43.721	31.633
Time watching room	-32.048	-13.581	-6.238
Nb looks at walls and doors (sqrt)	3.524	-72.408	-2.027
Time in proximal area (sqrt)	69.96	-0.156	9.584
Time in distal area (sqrt)	-46.416	-12.437	-1.215
Time in contact H (sqrt)	61.041	3.586	24.183
Time spent investigating floor	11.868	-7.503	-42.265

246

Table 3: Percentage of explained variance and relative loadings of parameters on PCs, following the Principal Component Analysis computed on the behaviours scored during the sessions of additional positive contacts of the conditioning. The first three PCs, having an eigenvalue above 1 constituted three behavioural scores: CondPC1, CondPC2, CondPC3. Parameters that explain the most each PC are bolded (loading|>0.4).

	CondPC1	CondPC2	CondPC3
Cumulative variance explained %	41	68.5	80.7
Time in proximal area (ln)	80.23	2.542	-0.112
Time in distal area (ln)	-33.826	8.547	30.789
Number of contacts H (ln)	78.55	6.476	2.288
Time in contact H (ln)	86.625	0.715	-0.369
Nb looks toward H (ln)	-2	79.898	-0.745
Time watching H (ln)	-6.757	65.67	-10.325
Nb of zones crossed (sqrt)	0.129	33.599	48.457
Time spent investigating floor	0.006	-49.286	14.205
Latency to contact H	-81.01	-0.248	-2.83

²⁴⁷

Table 4: Percentage of explained variance and relative loadings of parameters on PCs following a Principal Component Analysis on spectral parameters of the grunts recorded in the entire dataset (including both types of tests, N=17 546 grunts). The transformations used to reach symmetrical distribution before the PCA are indicated in parentheses. The first three PCs, having an eigenvalue above 1 constituted three vocal response scores: VocPC1, VocPC2, VocPC3. Parameters that explain the most each PC are bolded (|loading|>0.4).

¹¹ Manuscript - Preprint v3 - Grunt structure and human-pig relationship

	VocPC1	VocPC2	VocPC3
Cumulative variance explained %	59.769	76.807	87.712
Mean Dominant Frequency ¹	-13.558	53.557	2.220
Min frequency peak ¹ (ln)	-0.349	58.758	24.236
Max frequency peak ¹	-43.023	8.760	-9.537
Mode ² (ln)	-0.522	66.248	19.268
Mean ² (ln)	-95.092	-2.295	2.028
Q50 ² (ln)	-85.278	0.280	-0.093
Q25 ² (ln)	-52.360	19.327	0.985
Q75 ² (sqrt)	-88.925	-4.645	2.309
Centroid ² (ln)	-95.092	-2.295	2.028
Sd ²	-64.484	-11.303	7.680
IQR ²	-87.981	-5.851	2.640
Sfm ³ (sqrt)	-94.344	-3.189	0.962
Sh ³ (sqrt)	-96.087	-0.785	-0.175
H ³	-88.205	-1.059	-1.063
Skewness ⁴	28.032	-18.010	48.652
Kurtosis ⁴	22.973	-16.241	50.615

¹: parameters related to the pitch of the vocalisation; ²: parameters related to the frequency distribution descriptors; ³: parameters related to the noise component of the vocalisation; ⁴: parameters related to the shape of the frequency distribution

248 Statistical models

All statistics were carried out on R (R Core Team, 2015). Linear mixed effect models ['lmer' function, 'lme4' R package (Bates et al., 2014)] were built when tested variables were linear (behavioural and vocal scores, grunt duration) and one binomial generalized mixed effect model was built for binary parameters (occurrence of missed contacts initiated by human during the conditioning). The following subsections describe how models were built for each type of tests. In all

12 Manuscript - Preprint v3 - Grunt structure and human-pig relationship

models described below, the identity of the replicate ('1' or '2') was used as an interacting fixed factor, since the experiment was run in two identical replicates on two independent groups. The identity of the human ('AH' or 'AV') was used as interacting fixed factor in all models described below, since two experimenters were involved in the positive handling at weaning and in the session of additional positive contacts of the conditioning (but always the same human was attributed to a given piglet). The piglet was used as random factor to take into account the within-subject design.

260 Isolation/Reunion tests

The aim of this part was to test the effect of the positive handling at weaning treatment (H vs. H+ piglets) and additional human contacts during sessions of the conditioning on the piglet's reaction to human presence. Since the same Isolation/Reunion test was repeated before and after the conditioning, we used the variable 'Conditioning time' as a two level interacting factor ('before' or 'after' conditioning, referred as "Time" in the models) to test the effect of the conditioning. Piglets spacial behaviour and proximity to the human was studied only during the reunion phase with the human that followed the isolation phase. Model 1 was computed:

```
268 Model_1 <- lmer (ReuPCs ~ Treatment*Time + Treatment*Replicate +
269 Treatment*HumanID + Time*Replicate + Time*HumanID + (1 | pigletID), data=
270 data_Behaviour_Reunion).
```

Concerning the analysis of vocal behaviour, the isolation phase represents a negative social context for the piglets and may be used as a negative control when monitoring the effect of human presence on vocal expression of emotional states (Villain, Lanthony, et al., 2020). So, the two phases of the test were used to study the three way interaction between treatment (H vs.. H+), phase of the test (isolation vs.. reunion) and time of the conditioning (before vs.- after). The following model_2 was computed:

```
277 Model_2 <- lmer (VocPCs ~ Treatment*Phase*Time + Treatment*HumanID + Time*HumanID
278 + Treatment*Replicate + Time*Replicate + (1 | pigletID/Time/Phase) , data=
279 data_Vocal_Isolation + data_Vocal_Reunion).
```

To go further, only the reunion phase was kept and a proximity variable was added. Indeed, the piglet could vocalise either when close to human or away from them and this spatial proximity was demonstrated as an important factor of changes of vocal features (Villain et al. 2020b). Thus, a two level proximity factor was built: either '1' when the piglet was in the proximal area (figure 1) or '0' when it was elsewhere in the room. The following model 3 was computed:

285 Model_3 <- lmer (Vocal response score ~ Treatment*Time*InProxArea + 286 Treatment*HumanID + InProxArea*HumanID + Treatment*Replicate +

13 Manuscript - Preprint v3 - Grunt structure and human-pig relationship

287 InProxArea*Replicate + Time*Replicate + Time*HumanID + (1 | pigletID/Time), data 288 = data_Vocal_Reunion).

289 Conditioning trials

The aim was to study the evolution of human-piglet relationship over the conditioning [the variable 'Trial number', used as a continuous variable, referred as "Trial" in the models]. The effect of treatment (positively handled at weaning H+ piglets or non handled H piglets) was tested as an interacting factor with Trial. Trial was also used as a random slope to take into account individual trajectories (Schielzeth and Forstmeier 2009). The following model_4 was built to test the behavioural response scores CondPCs (lmer) and the occurrence of missed contact initiated by the human during a session (presence/absence, binomial model, glmer):

```
297 Model_4 <- (g)lmer (CondPCs / Missed contact ~ Trial*Treatment + Trial*HumanID +
298 Trial*Replicate + Treatment*Replicate + Treatment*humanID + (1+ Trial |
299 pigletID), (family=Binomial), data= data_Behaviour_Conditioning).
```

For the analysis of vocal response scores, similarly to the Isolation/Reunion test, the piglet could vocalise either when close to the human or away from them. We thus added the proximity factor in the analysis of vocal response variables. The following model_5 was built :

```
303 Model_5 <- lmer (VocPCs ~ Trial*Treatment*InProxArea+ Trial*HumanID +
304 Trial*Replicate + Treatment*Replicate + Treatment*HumanID + HumanID*InProxArea +
305 Replicate*InProxArea + (1+ Trial | pigletID), data= data Vocal Conditioning).
```

306 Model validation and statistical tests

All linear models were validated by visual inspection of the symmetrical and normal distribution of 307 the residuals. Anovas ('car' R package (Fox & Weisberg, 2011)) were computed on models to test 308 for significant effects of explanatory variables. Following the Anova, when interactions were found 309 310 significant, post hoc test were run on model interactions, correcting for multiple testing with Tukey contrasts ('emmeans' or 'lstrends' functions from 'emmeans' R package (Lenth, 2016), for 311 categorical or continuous variables respectively). Considering the conditioning time (before or after 312 conditioning), when involved in a significant three-way interaction, this factor was fixed to allow 313 pairwise comparison within each time period as it was not considered relevant to assess the effect of 314 315 time only. Results of the Anova, model estimates and pairwise post hoc comparisons are reported in the supplementary material (tables S1 and S2 for tests, table S3 for model estimates). 316

317

14 Manuscript - Preprint v3 - Grunt structure and human-pig relationship

318 **Results**

Effect of positive handling at weaning and conditioning on piglets' reaction to human presence (Isolation/Reunion tests)

321 Piglets that were not handled at weaning express a similar behavioural proximity

322 to a human after a positive conditioning as the positively handled ones.



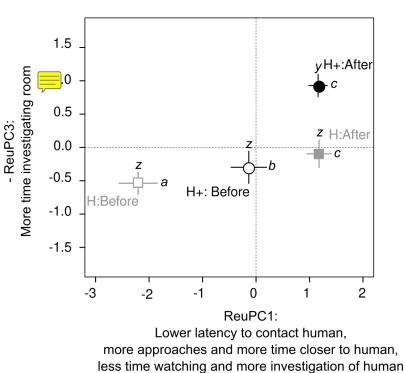


Figure 2: Effect of conditioning and treatment on spatial behaviour and proximity toward the human during the reunion of the Isolation/Reunion test. Mean \pm SE per group is indicated, different letters indicates significantly different groups. Significant interaction between treatment (H : grey squares and H+ : black circles) and time (Before the conditioning: empty elements and After the conditioning: filled elements) on behavioural ReuPC1 (letters a to c) and ReuPC3 (letters z and y). Full statistical report is available as supplementary material (tables S1 S2 for statistical tests and S3 for model estimates)

324 The interaction between the treatment (positively handled piglets at weaning (H+) or not (H) and 325 the conditioning time (before or after the conditioning) was significant for both ReuPC1 and ReuPC3 $(\chi^{2}_{1} = 28.0, p < 0.001, and \chi^{2}_{1} = 3.7, p = 0.05$ respectively, figure 2) but not for ReuPC2 ($\chi^{2}_{1} < 0.001$) 326 0.001, p = 0. 99, supplementary table S1). Post hoc tests on ReuPC1 showed that ReuPC1 was higher 327 after the conditioning than before (H: after – before, t.ratio = 12.1, p < 0.001, H+: after – before 328 t.ratio = 11.0, p < 0.001) and that before the conditioning, piglets that were positively handled at 329 330 weaning had significantly higher ReuPC1 than non handled piglets (Before, H - H+: t.ratio = -2.1, p < 0.001), but not after (After, H – H+: t.ratio = 0.02, p = 1.0). According to the loadings, this means 331

15 Manuscript - Preprint v3 - Grunt structure and human-pig relationship

332 that piglets that were positively handled at weaning had a lower latency to contact the human, approached them more often and spent more time close to and investigating the human (ReuPC1) 333 334 than non handled piglets, before the conditioning. This score increased after the conditioning and no evidence of a difference between treatments after the conditioning was found (figure 2). Post hoc 335 336 tests on ReuPC3 showed a significant effect of the conditioning time only in piglets that were positively handled at weaning (H+: after – before, t.ratio = 5.2, p < 0.001, H: after – before, t.ratio = 337 2.6, p = 0.06). No difference in ReuPC3 was found between treatments before the conditioning 338 (Before: $H - H^+$, t.ratio = -0.75, p = 0.87), whereas positively handled piglets had a higher -ReuPC3 339 after the conditioning than before (After : $H - H^+$, t.ratio = -3.2, p = 0.009). According to the 340 loadings, this means that after the conditioning, piglets that were positively handled at weaning 341 expressed more investigation of the room after the conditioning than non handled piglets. No 342 evidence of any effect on ReuPC2 was found (table S2). 343

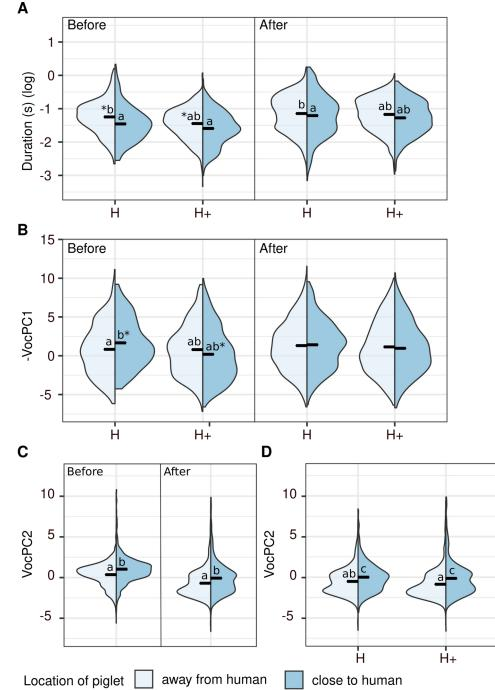
344 *Piglets positively handled at weaning produce shorter grunts even when no human*345 *is present.*

Using the isolation phase as a negative control we could compare the effect of the phase of the test (Isolation vs. Reunion with the human), taking into account the conditioning time (before or after the conditioning) and the treatment. No evidence of any effect of neither the three way interaction ($\chi^{2_1} <$ 0.62, p > 0.43) nor two way interactions of interest was found (treatment: phase, conditioning time:phase, conditioning time; treatment interactions : $\chi^{2_1} < 3.5$, p > 0.06, table S2) in any of the scores.

Regardless of the treatment, single effects of the phase of the test were significant for grunt duration and all AcPCs ($\chi^{2_1} > 6.6$, p < 0.01, table S1). During the reunion phase with the human, grunts were shorter (estimates of log(duration)[95% CI] : -1.32[-1.37;-1.26] vs. -1.06[-1.12;-1.00]), had a higher frequency range, higher bandwidth and a higher noise component (-VocPC1: 0.78[0.48;1.08] vs. 0.34[0.03;0.66]), were higher pitched (VocPC2: -0.18[-0.36;0.01] vs. -0.46[-0.65;-0.28]) and their spectrum had a higher skewness and kurtosis (VocPC3: -0.25[-0.37;-0.14] vs. -0.11[-0.23;0.01]), compared to the isolation phase.

Regardless of the phase of the test, single effects of treatment were found for grunt duration and -VocPC3 ($\chi^{2_1} = 5.5$, p = 0.02 and $\chi^{2_1} = 4.9$, p = 0.03 respectively, table S2). Grunts produced by positively handled at weaning piglets were shorter (estimates of log(duration)[95% CI]: -1.25[-1.32;-1.19] vs. -1.12[-1.2;-1.1], table S3), and differed in -VocPC3 scores, describing the shape of the

- 16 Manuscript Preprint v3 Grunt structure and human-pig relationship
- 363 frequency spectrum (estimates of -VocPC3[95% CI]: -0.29[-0.43;-0.14] vs. -0.07[-0.22;0.08], table
- 364 S3), than grunts produced by non handled piglets.



365 *Positive handling and conditioning affect vocal reactivity to human proximity.*

Figure 3: Acoustic structure of grunt during the reunions with a silent and static human (Isolation/Reunion test). Effect of conditioning (before or after), treatment (H or H+) and location of the piglet relatively to the human (close: dark blue or away from them: light blue). Violin plots representing the median and the density of data distribution in the considered groups. (A, B) Results of post hoc tests following significant three way interaction between treatment, conditioning time and location on grunt duration (A) and on the first vocal score -VocPC1 (B). (C,D) Results of post hoc tests following significant two way interactions between conditioning time and location (C) and between treatment and location (D) on the second vocal score VocPC2. Values with no common letters differ significantly. When no letters are present, no significant difference between groups was found. Stars (*) between two groups represent a statistical trend (p < 0.10). Full statistical report is available as supplementary material (tables S1 S2 for statistical test and S3 for model estimates).

17 Manuscript - Preprint v3 - Grunt structure and human-pig relationship

366 During the five-minute reunion, the piglet was scored either as close to the human or away from them. The three way interaction of the conditioning time, the treatment and the location was 367 significant for grunt duration, -VocPC1 and VocPC3 ($\chi^{2_1} > 4.9$, p < 0.03). Post hoc tests revealed 368 that grunts produced closer to the human were shorter than the ones produced further away, but only 369 in piglets that were not positively handled at weaning, effect being stronger before the conditioning 370 than after it (H piglets: away – close, z.ratio = 6.3, p < 0.001 before and z.ratio = 4.1 p < 0.001 after 371 the conditioning; H+ piglets: away – close z.ratio < 1.98 p > 0.19, figure 3A). -VocPC1 was higher, 372 373 i.e. grunts had a higher frequency range, bandwidth and were noisier when produced closer to the human than further away, but only in non handled piglets and before the conditioning (H piglets: 374 away – close, z.ratio = -3.34, p = 0.005 before and z.ratio = -1.23 p = 0.61 after the conditioning; H+ 375 piglets: away – close, z.ratio < 0.36 p > 0.21, figure 3B). For VocPC2, the three way interaction did 376 not reach significance ($\chi^{2}_{1} = 3.3$, p = 0.07), so only subsequent two way interactions were 377 considered (post hoc tests on the three way interaction can be found in supplementary, tables S1 to 378 379 S3). For VocPC2, significant two way interactions were found between the conditioning time and the location ($\chi^{2_1} = 10.3$, p = 0.001) on the one hand, and between the location and the treatment ($\chi^{2_1} =$ 380 4.2, p = 0.04) on the other hand. Post hoc tests revealed that grunts produced closer to the human had 381 382 a higher VocPC2, meaning they had a higher pitch, effect being stronger before the conditioning than after (before: away - close, z.ratio = -6.12, p < 0.001; after: away - close, z.ratio = -2.88, p = 0.004, 383 figure 3C). The increase in VocPC2 with the location was greater for non handled piglets than 384 positively handled piglets (H piglets: away - close, z.ratio = -5.54, p < 0.001; H+ piglets: away -385 386 close, z.ratio = -3.82, p = 0.001, figure 3D). The last two-way interaction of interest between the conditioning time and the treatment did not reach significant level ($\chi^{2}_{1} = 0.80$, p = 0.37). For 387 VocPC3, post hoc tests did not reach significant levels (|z.ratio| < 2.3 p > 0.09 for any comparison). 388

389

18 Manuscript - Preprint v3 - Grunt structure and human-pig relationship

390 Emergence of positive perception of human (effect of additional 391 positive contacts sessions over the conditioning)

392 The conditioning increases behavioural proximity to the human in all piglets.

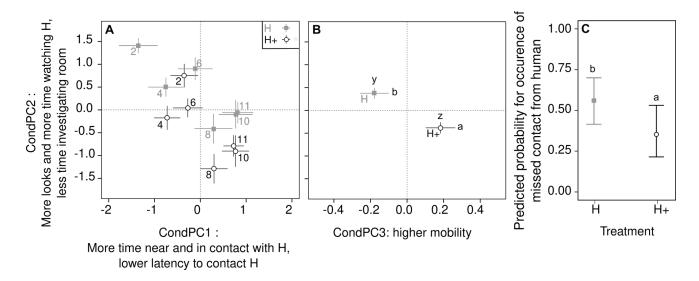


Figure 4: Behavioural variation of responses of piglets according to the sessions of additional positive contacts of the conditioning (A), and to the treatments (B, C). (A, B) Mean \pm SE per group, numbers in (A) refer to the trial number of the conditioning. Higher CondPC1 and lower CondPC2 over time (single effect of trial number, A) and well as higher CondPC2 scores in H piglets than H+ piglets regardless of time (single effect of treatment, B). Higher CondPC3 and lower CondPC2 scores of H+ piglets compared to H piglets (single effect of treatment, B). (C) Mean estimates \pm 95% confidence interval from the generalized mixed effect model. Lower probability of occurrence of missed contact by the human in H+ piglets (significant single effect of treatment following non significant interaction with trial number). Full statistical report is available as supplementary material (tables S1 et S2 for statistical tests, table S3 for model estimates).

393 No evidence of any effect of the interaction between the treatment [positively handled piglets 394 before the conditioning (H+) or not (H)] and the trial number was found for all behavioural scores (CondPC1, CondPC2 and CondPC3, table 3). Independently from the treatment, the higher the trial 395 number the higher CondPC1 (χ^{2}_{1} = 59.3, p < 0.001, slope estimate [95% confidence interval]: 0.20 396 [0.15:0.25]) and the lower CondPC2 was ($\chi^{2}_{1} = 48.6$, p < 0.001, slope estimate: -0.17 [-0.22:-397 398 0.12]). According to the loadings, over the conditioning, piglets decreased the latency to contact the 399 human, made more contacts, spent more time in the proximal area and in contact with the human (condPC1), decreased the number of looks to the human, spent less watching the human and more 400 time investigating the room (CondPC2) (figure 4A). Independently from the trial number, positively 401 402 handled piglets had a lower CondPC2 and a higher CondPC3 than the non handled ones (χ^{2} = 12.8, p < 0.001 and $\chi^{2}_{1} = 7.0$, p = 0.008 respectively), meaning that piglets that were positively handled at 403 weaning expressed a fewer number of looks to the human, spent less time watching them and more 404 time investigating the room (CondPC2) and crossed more virtual zone during the test (CondPC3) 405 406 (figure 4B). The probability of having at least one missed contact by the human during a session was

19 Manuscript - Preprint v3 - Grunt structure and human-pig relationship

407 lower for positively handled piglets than non handled ones ($\chi^{2}_{1} = 9.57$, p = 0.002, figure 4C), with no 408 interaction with the trial number ($\chi^{2}_{1} = 0.22$, p = 0.064).

409 Additional positive contacts trigger shorter and higher pitch grunts in all piglets.

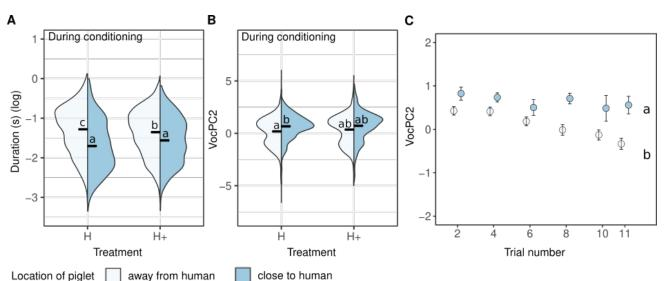


Figure 5: Vocal scores over the conditioning, during the 2min sessions of additional positive contacts. (A, B) Violin plots representing the median and the density of data distribution in the group. Interacting effect of location (in proximal area of the human '(close': dark blue) or elsewhere in the room ('away' from the human: light blue) and treatment (H vs. H+ piglets) on grunt duration (A) and VocPC2 (B). (C) Mean \pm SE per group, interacting effect of trial number and location of piglets on VocPC2. Values with no common letters differ significantly (difference between groups: A, B or slopes: C). Full statistical report is available as supplementary material (tables S1-S3).

410

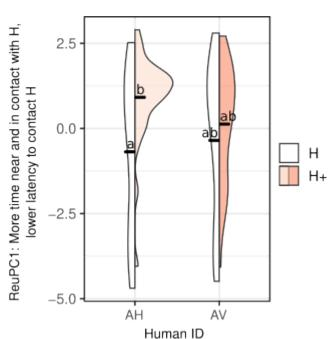
During the sessions of additional positive contacts of the conditioning, the three-way interaction 411 412 between the trial number, the treatment and the location was not significant for any of the vocal scores ($\chi^{2}_{1} < 0.18$, p > 0.67), allowing the analysis of the two way interactions of interest. The 413 interaction between treatment and the trial number was not significant for all vocal scores ($\chi^{2}_{1} < 2.5$ 414 p > 0.11). Grunt duration decreased over time and independently from the treatment (trial 415 number: replicate interaction, $\chi^{2}_{1} < 5.3 \text{ p} = 0.02$, slope estimate -0.03[-0.04;-0.01] for the lower slope, 416 table S1 and S3). However, independently from the trial number, grunt duration was lower when 417 418 piglets were located close to the human and this effect was stronger in non handled piglets than positively handled piglets (treatment:location interaction: $\chi^{2}_{1} = 15.8 \text{ p} < 0.001$, away vs.. close, H 419 piglets: z.ratio = 10.2 p < 0.001, H+ piglets: z.ratio = 6.86 p < 0.001, figure 5A). -VocPC1 and 420 421 VocPC2 decreased over time but remained higher when piglets were located close to the human (trial number: location interaction, $\chi^{2}_{1} = 3.97$ p = 0.05 and $\chi^{2}_{1} = 6.1$ p = 0.01 respectively for -VocPC1 and 422 VocPC2). According to the loadings, this means that the frequency range, bandwidth and noisiness 423 424 of grunts (-VocPC1) as well as the pitch (VocPC2) decreased over the conditioning when piglets 425 were located away from the human but remained high when piglets were close (slope comparison

20 Manuscript - Preprint v3 - Grunt structure and human-pig relationship

426 away – close, -VocPC1 : z.ratio = -1.80 p = 0.07, VocPC2 : z.ratio = -2.34 p = 0.02, figure 5C). 427 Additionally, VocPC2 was higher when piglets were close to the human in non handled piglets 428 (treatment:location interaction, χ^{2}_{1} = 7.6 p = 0.005, pairwise comparisons away vs. close, in H: 429 z.ratio = -4.9 p z 0.001 and in H+: z.ratio = -2.0 p = 0.21), meaning that non handled piglets 430 produced higher pitched grunts when closer to the human (figure 5B).

431 Impact of human identity on piglets behaviour and grunt structure

432



Human ID Figure 6: Effect of human identity on spatial behaviour and proximity during the reunion of the Isolation/Reunion test. Violin plots representing the median and the density of data distribution in the group. Values with no common letters differ significantly. Full statistical report is available as supplementary material (tables S1 and S2 for statistical tests, table S3 for model estimates).

Since half of the piglets had been assigned to one human experimenter and the other half to another one, the identity of the human was included in the model. This allowed to test interactions between the identity of the human and the treatment of positive handling at weaning on the one hand and the conditioning time on the other hand.

During the reunions of the Isolation/Reunion test, the interaction between treatment and human identity was significant for the first behavioural proximity score (ReuPC1, $\chi^{2}_{1} = 6.01$, p = 0.01) but not the others (ReuPC2 and ReuPC3 ($\chi^{2}_{1} < 1.98$, p > 0.16, table S1). The effect of treatment on ReuPC1 was higher when piglets were handled by the human 'AH' (H vs. H+, AH: t.ratio = -4.77, p < 0.001, figure 6). When the human 'AV' handled the piglets, for which ReuPC1 scores exhibited intermediate values, treatment was not significant (AV, H vs. H+: t.ratio = -1.33, p = 0.56). These

21 Manuscript - Preprint v3 - Grunt structure and human-pig relationship

interacting effects of the human identity and treatment on behaviour were not found when considering the reunions of the conditioning ($\chi^{2}_{1} < 1.32$, p > 0.25 for all CondPCs, table S1).

Interactions between the human identity and conditioning time were not significant, neither considering the reunions of the Isolation/Reunion test (ReuPCs, $\chi^{2_1} < 0.642$, p > 0.42, tables S1), neither the trial number during the session of additional positive contacts of the conditioning (CondPCs, $\chi^{2_1} < 0.11$ p > 0.74, table S1).

Table 5: Significant effects of human identity on vocal response score (VocCP1 and VocPC2) during the reunion of the Isolation/Reunion test and during the sessions of additional positive contacts of the conditioning. Only significant effect are presented here but a full statistical report is available as supplementary material (tables S1 and S2 for statistical tests, table S3 for model estimates). When single effects were interpretable, the Chi-squared statistic are reported. When significant interactions were significant, post hoc pairwise comparisons were performed with Tukey corrected and are thus reported. The estimates correspond either to the group estimate and comparisons of groups (categorical fixed effect) or slope estimates and comparison of slopes (continuous fixed effect, 'Trial number').

Vocal response score	Fixed effect	Levels	Estimate	Lower.95%CI	Upper.95%CI	Statistic	P-value
Reunion of	f the Isolation	n/Reunion test					
VocPC2	humanID	AH	0.154	-0.119	0.427	χ^{2} 1=	D = 0.02
		AV	-0.292	-0.571	-0.012	4.94	P = 0.03
Sessions of	additional p	ositive contacts o	of the condition	ning			
VeeDC1	h	AH	0.091	0.037	0.144	$\chi^2 1 =$	P = 0.03
-VocPC1	humanID	AV	0.076	0.021	0.132	4.69	P = 0.03
VocPC2	humanID*I nProxArea	AH – away	0.317	0.110	0.524	Z-ratio =	P = 0.60
		AH – close	0.402	0.161	0.643	-1.23	1 - 0.00
		AV – away	0.027	-0.182	0.236	Z-ratio =	P < 0.001
		AV – close	0.462	0.212	0.712	-5.77	1 < 0.001
VocPC3	humanID *	AH – Trial number	-0.048	-0.070	-0.026		
	Trial number	AV – Trial number	-0.007	-0.031	0.016	Z-ratio = -2.82	P = 0.005

449

450 Considering the vocal scores, no effect of human identity was found on VocPC1 during the 451 Isolation/Reunion tests but -VocPC1 was higher when the human 'AH' was in the room during the 452 reunion periods of the conditioning (table 5), meaning the frequency range and the bandwidth of the 453 grunt were higher when the human 'AH' interacted with the piglet compared to the human 'AV'. 454 VocPC2 was higher when the human 'AH' was in the room during the Isolation/Reunion tests (table 455 5), meaning that the pitch of grunts was higher and this effect was also found during the sessions of

22 Manuscript - Preprint v3 - Grunt structure and human-pig relationship

additional positive contacts of the conditioning in interaction with the location of the piglet (χ^{2}_{1} = 456 11.9, p = 0.001): VocPC2 increased when piglets were located close to the human but this increase 457 was significant only for the human 'AV' and not for 'AH' (table 5). VocPC3 was not different 458 459 between humans during the reunions of the Isolation/Reunion tests but, over the conditioning, VocPC3 changed differently when piglets were handled by the human 'AH' or 'AV', as showed by 460 the significant interaction between trial number and human identity ($\chi^2_1 = 8.0$, p = 0.005): the 461 skewness and kurtosis of grunts decreased over the conditioning when 'AH' was interacting with the 462 piglets, but not 'AV' (see slope estimates, table 5). No evidence of any effect of human identity was 463 found on grunt duration neither during the Isolation/Reunion tests nor during the sessions of 464 465 additional positive contacts of the conditioning (table S1).

466 **Discussion**

467 In this study, familiarity to a human and human-animal interactions were experimentally modified in weaned piglets to study the establishment of a positive HAR and test whether grunt structure could 468 reflect a positive HAR. A positive conditioning paradigm, using additional positive contacts from a 469 human as a reward, allowed to compare the behavioural changes over time in piglets previously 470 471 positively handled at weaning or not. Two types of sessions were studied: a standard isolation/reunion tests with the human, carried out before and after conditioning, during which the 472 473 human remained silent and did not interact with the piglet, and sessions of the conditioning, during 474 which the human interacted with the piglets, providing additional positive contacts, as long as the 475 piglets stayed close to the seated human. Behavioural data were collected to describe the positive HAR. Grunts produced during the tests and sessions were collected and their spectro-temporal 476 477 structure confronted to the behavioural data, with the hypothesis that vocalisation structure may reflect the quality of HAR, though vocal markers of positive emotions. Firstly, the discussion will 478 479 focus on the behavioural validation of the establishment of a positive HAR. Secondly, behavioural 480 and vocal expression will be confronted to discuss grunt spectro-temporal structure as indicator of 481 the quality of HAR. Last, we will discuss perspectives regarding the effect of human identity on the establishment of a positive HAR. 482

483 <u>Behavioural evidence of a rapid establishment of interest and</u> 484 <u>proximity toward a human providing additional positive contacts</u>

The standard reunion test with the human before the conditioning showed first that the treatment of positive handling at weaning succeeded in creating two different levels of human-piglet relationship

23 Manuscript - Preprint v3 - Grunt structure and human-pig relationship

487 (H and H+), as positively handled piglets expressed a higher attraction toward the human than non 488 handled piglets (ReuPC1), parameters considered as indicators of a positive HAR (Rault et al., 489 2020). Second, this test showed that the conditioning increased the behavioural proximity toward the 490 human of both positively handled and non handled piglets so that non handled piglets expressed a 491 similar attraction toward the human as positively handled piglets. These results are in line with the 492 behavioural results of the sessions of additional positive contacts. The analysis of piglets' behaviour 493 every second sessions of the conditioning showed that, although positively handled and non handled 494 piglets started with different degree of proximity toward the human (trials 2 and 4, CondPC1), then, 495 over time and for both treatments (H and H+), piglets expressed a higher attraction toward the human (CondPC1) and avoided less the human when the latter attempted to interact with them. So it seems 496 497 that the conditioning process allowed non handled piglets to compensate the lack of positive 498 handling before the conditioning and develop a similar proximity toward the human. Two minute 499 daily sessions of additional positive contacts changed positively the perception of the human for the piglets, and thus their willingness to interact with them. Since no evidence of any interaction 500 501 between time and treatment was found, no conclusion on differential developmental trajectories 502 between treatments can be drawn, but a parallel development of the human-piglet relationship in 503 both groups, when considering the proximity.

504 Beside behavioural proximity, piglets that were positively handled at weaning expressed more 505 exploratory behaviours than non handled piglets after the conditioning (ReuPC3). This was also 506 observed during the sessions of additional positive contacts of the conditioning: positive handled 507 piglets started with a higher score associated with investigation than non handled piglets (CondPC2) 508 and it held over the conditioning. Piglets that were positively handled at weaning also expressed a 509 higher mobility than non handled piglets (CondPC3). These observations may be interpreted as an 510 expression of natural foraging and disinterest from human contact, which may be a sign of positive 511 welfare (Weerd & Day, 2009). In addition, this could also be interpreted in terms of attachment to 512 the human. Indeed, attachment to a human may facilitate exploration of novel environments or objects, as shown in dogs (Palmer & Custance, 2008). A period of positive handling at weaning may 513 provide an environment secure enough for the piglets to explore their environment in the presence of 514 515 the human. Attachment has also been hypothesised in the lambs-human relationship (Tallet et al., 2009). 516

517 Overall, the behavioural monitoring showed that two minute sessions of positive additional 518 contacts per day are sufficient to increase proximity to a human to similar levels as when piglets were

24 Manuscript - Preprint v3 - Grunt structure and human-pig relationship

previously familiarised for 2 weeks, even when piglets experienced social isolation. But it did not allow the non handled piglets to express natural exploratory behaviours as the positively handled piglets. We hypothesize a sequential establishment of a positive HAR over time: firstly with a decrease of attentive state and an increase in proximity and accepted contacts, and secondly with a disinterest of human contacts and the expression of natural foraging behaviour. The latter may require a higher exposure time.

525 In the next paragraph we discuss to what extent changes in grunt spectro-temporal structure may 526 reflect behavioural changes linked to the positive HAR over time.

527 Links between vocal expression and positive HAR

528 *A positive HAR is reflected by shorter grunts in presence and absence of a human*

529 The social isolation phase of the Isolation /Reunion test, before any human entered the room, was 530 associated with longer, lower pitched grunts with a downshifted frequency spectrum, whereas the 531 reunion with a static human changed grunts structure to shorter, higher pitched with an upshifted frequency spectrum and this was observed in both handled and non handled piglets (H or H+) as well 532 533 as before and after the conditioning. In terms of emotional indicators, similar changes in acoustic features of grunts were found in studies focusing on vocal markers of valence in pigs (Briefer et al., 534 2019, 2022; Friel et al., 2019; Villain, Hazard, et al., 2020), meaning that the reunion with a human, 535 after a period of social isolation would be perceived as positive. However, this modulation of grunt 536 537 structure was observed regardless of piglet experience with the human. It is possible that the reunion with an either neutral or familiar human, releasing piglets from total isolation could be perceived as 538 539 positive by the piglets, as suggested in previous studies (Villain, Lanthony, et al., 2020).

540 In addition, and surprisingly, positively handled piglets produced shorter grunts than non handled 541 piglets regardless of human presence. This was previously shown in another context (anticipation of 542 (pseudo)social events independently from the type of partner) in the same groups of piglets (Villain, 543 Hazard, et al., 2020). This may show that the period of positive handling at weaning modulated vocal 544 expression in the long term, as this result was found both before and after the conditioning. On the 545 one hand, a positive HAR establishes through successive positive experiences (Rault et al. 2020) 546 and, on the other hand, HAR may have long term effects on behavioural expressions, as suggested by 547 Brajon et al. (2015) using cognitive bias tests. We can thus hypothesize this may also be reflected in 548 the way piglets vocalise, in general. In that case, we may have evidence of expression of another

25 Manuscript - Preprint v3 - Grunt structure and human-pig relationship

549 category of affect, moods, and not only emotional expression. Indeed, as suggested by Schnall 550 (2010), although emotions are short-term affects triggered by an external stimulus, moods, on the 551 other hand, may be experienced on a longer term and may not be attributable to a specific stimulus. 552 Although emotions and moods do not rely on the same time scale, they may interact with one 553 another, and more studies are needed to understand their effects on vocal expression.

554 *A positive HAR affects vocal reactivity toward a static human*

555 In a previous study, we showed that pigs vocalizing close to a human that previously had provided repetitive additional positive contacts produced shorter and higher pitch grunts, compared to when 556 557 vocalizing away from the human (Villain, Lanthony, et al., 2020). Using the same type of test with positively handled at weaning and non handled piglets, before or after conditioning sessions with 558 559 positive interactions, we can test the effect of positive handling on this modulation of grunt structure. 560 Similarly to the previous study, during the standard reunion test (no contact from the human), piglets 561 produced shorter and higher pitched grunts with an upshifted frequency spectrum when close to the human. It has to be noted that this effect was 1) stronger in previously non handled piglets than 562 563 positively handled at weaning piglets and 2) stronger before the conditioning than after. In other 564 words, the more familiar with the human associated with positive handling, the less reactive to human proximity. 565

566 These results may be interpreted according to the behavioural results we described earlier (fig. 2). 567 We described that the proximity to the human was first increasing at the beginning of positive handling experiences (see H piglets, before vs. after conditioning) before reaching a maximum (see 568 569 H vs. H+ piglets after conditioning) and that the most familiar piglets showed more exploratory 570 behaviours (H+ after conditioning). The acoustic results during the standard reunion mirror the 571 behavioural results from the same test. The least familiar piglets would vocally express the 572 exploration of a neutral and static human and, as the familiarity with the human increases, the human 573 may become part of their environment, explaining the lack of vocal reactivity when close to the static 574 human.

575 In addition, we may also be facing ceiling effects in terms of vocal flexibility, which could also 576 partly explain these results. We showed that positively handled piglets generally produce shorter 577 grunts than non handled piglets, and that the shape of the frequency spectrum of these grunts was 578 different. So the structure of their calls, in general is different. According to the source-filter theory 579 of vocal production, vocal flexibility is constrained by the dimensions and functioning of the vocal

26 Manuscript - Preprint v3 - Grunt structure and human-pig relationship

apparatus (lung capacity, characteristics of the vocal folds, length and shape of the vocal tract, see (Taylor & Reby, 2010) and (Titze & Martin, 1998)). It is possible that the positive HAR developed by the positively handled piglets may have change their grunts structure to an extent that vocal flexibility is no longer quantifiable in the experimental design of this study.

584 Providing rewarding additional positive contacts triggers short and high pitched 585 grunts

Contrary to the standard reunions with a static human, the human actively interacted with the 586 piglets during the sessions of the conditioning, providing contacts and producing speech as long as 587 the piglets remained close to the human. During these sessions and contrary to the standard reunions, 588 589 grunts produced close to the human were shorter and higher pitched, regardless of the trial number of 590 the conditioning and treatment. Although these effects were stronger in non handled piglets than positively handled piglets, they remained over time. We describe here two types of vocal reaction to 591 592 human proximity, depending on the human behaviour. On the one hand, time decreased vocal 593 reactivity to human proximity during a standard reunion with a static human. On the other hand, no 594 evidence of a decrease in vocal reactivity to human proximity was found during sessions of 595 additional positive contacts. This would mean that positive interactions with piglets consistently 596 triggers the production of shorter and higher pitch grunts. These changes may be explained by the 597 expression of a higher arousal state experienced by the piglets while being positively handled. 598 Indeed, in the context of these sessions, the piglet could choose to approach and stay close to the 599 human, which will provide positive contacts systematically. So the piglet may anticipate to receive 600 positive contact and systematically being rewarded. When close to the human, observed changes in frequency distribution of grunts (increased pitch and upshifted frequency spectrum) are known to be 601 markers of arousal (in the negative state in multiple mamalian species (Briefer, 2012, 2020) and pigs 602 603 (Linhart et al., 2015)). In addition, these spectral changes were also associated with shorter grunts. Although the duration of grunts is associated with the valence of a situation, the duration may also be 604 605 an indicator of positive arousal. This hypothesis has to be taken precociously since no additional 606 control of arousal could be done in the present study.

This working hypothesis may explain the decrease in vocal reactivity to human proximity observed during the standard reunion test as the HAR becomes more positive. Indeed, before the sessions of the conditioning, positively handled piglets were habituated to a human interacting positively when present whereas non handled piglets were not, hence, during the first standard reunion test, when the human is present but do not interact with the piglet, positively handled and non handled piglets may

27 Manuscript - Preprint v3 - Grunt structure and human-pig relationship

612 have diverging expectations regarding the presence of the static and silent human. As positively 613 handled piglets received positive contacts every time they were in the presence of the human, they 614 may have expected positive contacts when approaching and experienced an absence of reward during 615 the test. This has already been hypothesised in piglets deprived from human voice during interactions 616 after a period of habituation to it (Bensoussan et al. 2020). On the contrary, piglets that were not 617 positively handled at weaning never experienced additional positive contacts and being close to a 618 human, having the possibility to investigate them may be some kind of reward after the period of 619 total isolation. After the conditioning, piglets from both treatments were conditioned to receive 620 additional positive contacts and both groups had experienced a first standard reunion test, so they 621 may both experience an absence of reward during the test, which may explain a lower reaction to 622 human proximity, and thus fewer changes on grunt spectro-temporal features.

Last, we can raise the question whether changes in grunt structure in reaction to rewarding positive contacts may also be associated with a specific human-pig communication. In other domestic species, owner directed vocalisations has been shown (in cats, reviewed in (Turner, 2017); in dogs (Gaunet et al., 2022)). In addition, studies have found similar socio-communicative behaviours toward a human in socialized pigs and dogs (Gerencsér et al., 2019). Hence, we may profit from testing the existence of human directed vocalisations in pigs, as consequences of their socio communicative abilities.

Effect of human identity on piglets' perception: perspectives on HAR

632 We found that the identity of the human had effects on behavioural and vocal response scores. Piglets that were handled by the human 'AH' had higher values of behavioural proximity (ReuPC1) 633 than piglets handled by the human 'AV' during reunion test after a period of isolation. This effect 634 635 was not found during conditioning sessions. The effect of the human did not interact with the 636 conditioning time, leading to the conclusion that the difference between the two experimenters may 637 have established during the period of positive handling at weaning, prior to the conditioning. 638 Additionally, when the human 'AH' was in the room, piglets produced grunts with a more upshifted 639 frequency spectrum and a higher pitch than when the human 'AV' was in the room. If upshifted grunts may be a indicator of positive higher arousal, then we may conclude that 'AH' was more 640 likely to trigger higher positive states than 'AV'. Interestingly, the human identity and the spatial 641 642 proximity had different effects on piglets grunts during sessions of additional positive contacts but 643 not when the human was static during the standard reunion test. Hence, it is possible that the way one

28 Manuscript - Preprint v3 - Grunt structure and human-pig relationship

644 human interacts (behavioural and vocally) with a piglet may be more or less effective at triggering positive emotions and thus modifications of grunt structure. Several evidence exists in the literature 645 646 that pigs discriminate humans visual and auditory cues (Bensoussan et al., 2019; Brajon et al., 647 2015c). Pigs may also show behavioural changes hearing human voice (Bensoussan et al., 2020). We 648 may question the efficiency of different human features to generate a positive HAR. In our study, 649 both humans that interacted with the piglets wear exactly the same clothes and standardized their 650 tactile interactions toward the piglets before starting the study, and agreed on the rhythm and types of 651 sounds (words, intonation) to use, to minimise generating variability although no systematic controls 652 of the human behaviour or spectral feature of voices were performed here. It thus remains unclear whether experimenters interacted differently or if they were initially perceived differently by piglets. 653 Our results show that the identity of the human may modulate piglet proximity and vocal behaviour 654 but the design of this experiment does not allow to find the causes of these observations (behaviour, 655 voice characteristics, or even odour profile). Thus, more studies of human features that are most 656 657 likely to generate a positive HAR are needed and may be of interest regarding animal welfare. In addition, studying human-piglet relationship in a more systematic way, as in other domestic species, 658 659 for example the play behaviour in dogs (Horowitz & Hecht, 2016) or the pet directed speech (Jeannin et al., 2017; Lansade et al., 2021), may shed light on the evolution and converging strategies 660 of interspecific relationships. However, the influence of human identity did not modify the general 661 662 outcomes of our study, but only decreased some effects, suggesting that this variability does not 663 modify the main results, but should be considered in future studies.

664

To conclude, we showed that degrees of familiarity toward a human could be reflected in the way 665 666 piglets vocalise in their presence, and out of it. We also showed that the spatial proximity toward a 667 human providing additional care could change the acoustic structure of piglet grunts. These changes 668 are likely to be linked to positive and more intense emotional states than when piglets are further 669 away from the human. However, it is still unclear whether the changes in grunt structure could also 670 be linked to human-animal communication and more studies are needed to determine it. We did also show that the identity of the human may be of importance, and may generate vocal changes during 671 672 additional positive contacts that were not associated with changes in behaviour of the human. More 673 systematic studies of human behaviour along with pig behaviour during the human-animal 674 interactions would be needed to have a better understanding of the evolution of HAR, especially 675 interactive interspecific communication as well as providing new procedures to promote positive

- 29 Manuscript Preprint v3 Grunt structure and human-pig relationship
- 676 welfare. We suggest that analysing vocalisations structure may be a good tool to assess the quality of
- 677 human-pig relationship and help monitor the establishment of a positive HAR.

678 Authors contributions

Conceived and designed the experiment (A.V., C.T., C.N.). Performed the experiment (A.V., C.G.).
Collection and processing of the acoustic and behavioural data (A.V., C.G.). Statistical analyses
(A.V.). Contributed to the writing of the manuscript (A.V., C.T., C.N.).

682 Acknowledgments

We acknowledge all the technical staff at UEPR: especially Patrick Touanel and Marie-Hélène Lohat, who largely participated in handling the piglets. We thank Eric Siroux who helped building the acoustic chamber at the beginning of the experiment, Remi Resmond for great discussions about statistics and Bliss Elizabeth Bagnato-Conlin for their carefully proof reading of the manuscript This project is part of the SoundWel project in the framework of the Anihwa Eranet and funded by ANR 30001199.

689 Data availability

The datasets used for the study are available at (Villain et al., 2022). The folder contains all datasets and a readme to match the type of analysis to the proper dataset. We have made sure to report in the main text of the article which R libraries and which functions in these libraries we used. All formulas of the statistical models are explicit in the text to facilitate transfer of information and replicate the analysis. All libraries are open source as well.

695 **References**

- Bates, D., Mächler, M., Bolker, B., & Walker, S. (2014). Fitting Linear Mixed-Effects Models using lme4. ArXiv:1406.5823 [Stat]. http://arxiv.org/abs/1406.5823
- Bensoussan, S., Tigeot, R., Lemasson, A., Meunier-Salaün, M.-C., & Tallet, C. (2019). Domestic piglets (Sus scrofa domestica) are attentive to human voice and able to discriminate some prosodic features. *Applied Animal Behaviour Science*, *210*, 38–45. https://doi.org/10.1016/j.applanim.2018.10.009
- Bensoussan, S., Tigeot, R., Meunier-Salaün, M.-C., & Tallet, C. (2020). Broadcasting human voice to piglets (Sus scrofa domestica) modifies their behavioural reaction to human presence in the home pen and in arena tests. *Applied Animal Behaviour Science*, 225, 104965. https://doi.org/10.1016/j.applanim.2020.104965
- Boersma & Paul. (2001). Praat, a system for doing phonetics by computer. *Glot International*, 5(9), 341–345.
- Boivin, X., Tournadre, H., & Le Neindre, P. (2000). Hand-feeding and gentling influence earlyweaned lambs' attachment responses to their stockperson. *Journal of Animal Science*, 78(4), 879–884. https://doi.org/10.2527/2000.784879x
- Brajon, S., Laforest, J.-P., Bergeron, R., Tallet, C., & Devillers, N. (2015c). The perception of humans by piglets: Recognition of familiar handlers and generalisation to unfamiliar humans. *Animal Cognition*, 18(6), 1299–1316. https://doi.org/10.1007/s10071-015-0900-2
- Brajon, S., Laforest, J.-P., Schmitt, O., & Devillers, N. (2015b). The Way Humans Behave Modulates the Emotional State of Piglets. *PLOS ONE*, *10*(8), e0133408. https://doi.org/10.1371/journal.pone.0133408
- Briefer, E. F. (2012). Vocal expression of emotions in mammals: Mechanisms of production and evidence. *Journal of Zoology*, 288(1), 1–20. https://doi.org/10.1111/j.1469-7998.2012.00920.x
- Briefer, E. F. (2020). Coding for 'Dynamic' Information: Vocal Expression of Emotional Arousal and Valence in Non-human Animals. In T. Aubin & N. Mathevon (Eds.), *Coding Strategies*

31 Manuscript - Preprint v3 - Grunt structure and human-pig relationship

in Vertebrate Acoustic Communication (pp. 137–162). Springer International Publishing. https://doi.org/10.1007/978-3-030-39200-0_6

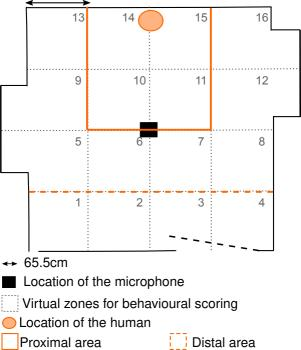
- Briefer, E. F., Sypherd, C. C.-R., Linhart, P., Leliveld, L. M. C., Padilla de la Torre, M., Read, E. R., Guérin, C., Deiss, V., Monestier, C., Rasmussen, J. H., Špinka, M., Düpjan, S., Boissy, A., Janczak, A. M., Hillmann, E., & Tallet, C. (2022). Classification of pig calls produced from birth to slaughter according to their emotional valence and context of production. *Scientific Reports*, *12*(1), Article 1. https://doi.org/10.1038/s41598-022-07174-8
- Briefer, E. F., Vizier, E., Gygax, L., & Hillmann, E. (2019). Expression of emotional valence in pig closed-mouth grunts: Involvement of both source- and filter-related parameters. *The Journal* of the Acoustical Society of America, 145(5), 2895–2908. https://doi.org/10.1121/1.5100612
- Broom, D. M. (2011). A history of animal welfare science. *Acta Biotheoretica*, *59*(2), 121–137. https://doi.org/10.1007/s10441-011-9123-3
- Brown, S. L., & Bradshaw, J. W. S. (2014). Communication in the domestic cat: Within- and between-species. In P. P. G. Bateson (Ed.), *The domestic cat: The biology of its behaviour* (Third edition). Cambridge University Press.
- Dray, S., & Dufour, A.-B. (2007). The ade4 Package: Implementing the Duality Diagram for Ecologists. *Journal of Statistical Software*, 22, 1–20. https://doi.org/10.18637/jss.v022.i04
- Fox, J., & Weisberg, S. (2011). *car-package: Companion to Applied Regression*. GitHub. https://rdrr.io/github/jonathon-love/car/man/car-package.html
- Friel, M., Kunc, H. P., Griffin, K., Asher, L., & Collins, L. M. (2019). Positive and negative contexts predict duration of pig vocalisations. *Scientific Reports*, 9(1), Article 1. https://doi.org/10.1038/s41598-019-38514-w
- Gácsi, M., Győri, B., Miklósi, Á., Virányi, Z., Kubinyi, E., Topál, J., & Csányi, V. (2005). Speciesspecific differences and similarities in the behavior of hand-raised dog and wolf pups in social situations with humans. *Developmental Psychobiology*, 47(2), 111–122. https://doi.org/10.1002/dev.20082
- Gaunet, F., Savalli, C., & Legou, T. (2022). An exploratory study on dogs' vocalizations towards their owner and food in an unsolvable task. *Applied Animal Behaviour Science*, 246, 105529. https://doi.org/10.1016/j.applanim.2021.105529

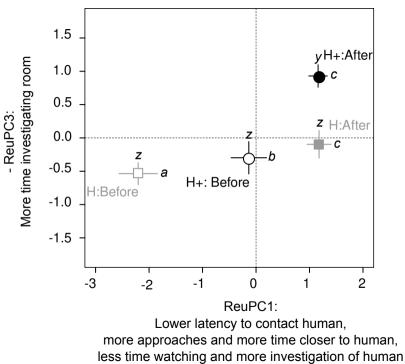
- Gerencsér, L., Pérez Fraga, P., Lovas, M., Újváry, D., & Andics, A. (2019). Comparing interspecific socio-communicative skills of socialized juvenile dogs and miniature pigs. *Animal Cognition*, 22(6), 917–929. https://doi.org/10.1007/s10071-019-01284-z
- Horowitz, A., & Hecht, J. (2016). Examining dog-human play: The characteristics, affect, and vocalizations of a unique interspecific interaction. *Animal Cognition*, 19(4), 779–788. https://doi.org/10.1007/s10071-016-0976-3
- Jeannin, S., Gilbert, C., Amy, M., & Leboucher, G. (2017). Pet-directed speech draws adult dogs' attention more efficiently than Adult-directed speech. *Scientific Reports*, 7(1), Article 1. https://doi.org/10.1038/s41598-017-04671-z
- Jerolmack, C. (2009). Humans, Animals, and Play: Theorizing Interaction When Intersubjectivity is Problematic. *Sociological Theory*, *27*(4), 371–389. https://doi.org/10.1111/j.1467-9558.2009.01353.x
- Kiley, M. (1972). The Vocalizations of Ungulates, their Causation and Function. *Zeitschrift Für Tierpsychologie*, *31*(2), 171–222. https://doi.org/10.1111/j.1439-0310.1972.tb01764.x
- Lansade, L., Trösch, M., Parias, C., Blanchard, A., Gorosurreta, E., & Calandreau, L. (2021). Horses are sensitive to baby talk: Pet-directed speech facilitates communication with humans in a pointing task and during grooming. *Animal Cognition*, 24(5), 999–1006. https://doi.org/10.1007/s10071-021-01487-3
- Laurijs, K. A., Briefer, E. F., Reimert, I., & Webb, L. E. (2021). Vocalisations in farm animals: A step towards positive welfare assessment. *Applied Animal Behaviour Science*, 236, 105264. https://doi.org/10.1016/j.applanim.2021.105264
- Lenth, R. V. (2016). Least-Squares Means: The R Package lsmeans. 69(1), 1–33. https://doi.org/doi:10.18637/jss.v069.i01
- Linhart, P., Ratcliffe, V. F., Reby, D., & Špinka, M. (2015). Expression of Emotional Arousal in Two Different Piglet Call Types. *PLOS ONE*, *10*(8), e0135414. https://doi.org/10.1371/journal.pone.0135414
- McGregor, P. K. (1992). Quantifying Responses to Playback: One, Many, or Composite Multivariate Measures? In P. K. McGregor (Ed.), *Playback and Studies of Animal Communication* (pp. 79–96). Springer US. http://link.springer.com/chapter/10.1007/978-1-4757-6203-7_6

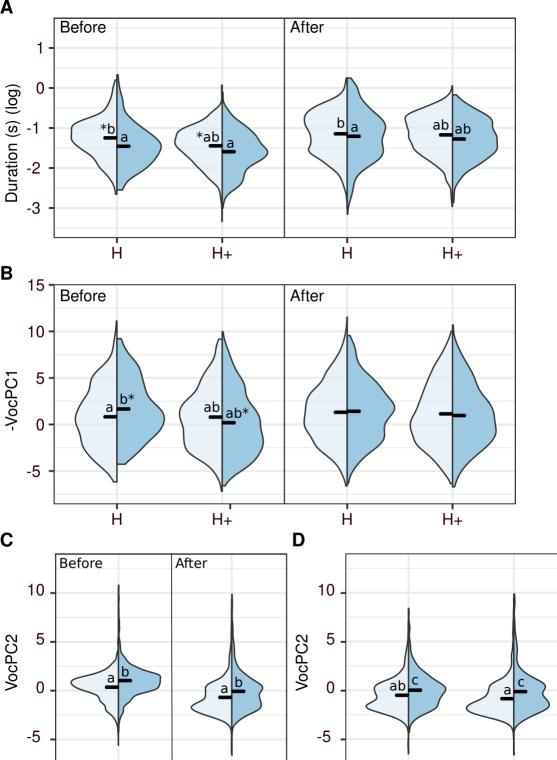
- Mignon-Grasteau, S., Boissy, A., Bouix, J., Faure, J.-M., Fisher, A. D., Hinch, G. N., Jensen, P., Le Neindre, P., Mormède, P., Prunet, P., Vandeputte, M., & Beaumont, C. (2005). Genetics of adaptation and domestication in livestock. *Livestock Production Science*, 93(1), 3–14. https://doi.org/10.1016/j.livprodsci.2004.11.001
- Palmer, R., & Custance, D. (2008). A counterbalanced version of Ainsworth's Strange Situation Procedure reveals secure-base effects in dog–human relationships. *Applied Animal Behaviour Science*, 109(2), 306–319. https://doi.org/10.1016/j.applanim.2007.04.002
- Peterson, V., Simonsen, H. B., & Lawson, L. G. (1995). The effect of environmental stimulation on the development of behavior in pigs. *Applied Animal Behaviour Science*, 45(3–4), 215–224. https://doi.org/10.1016/0168-1591(95)00631-2
- R Core Team. (2015). *R: A language and environment for statistical computing*. (3.1.1). R Foundation for Statistical Computing. http://www.R-project.org/.
- Rault, J.-L., Truong, S., Hemsworth, L., Le Chevoir, M., Bauquier, S., & Lai, A. (2019). Gentle abdominal stroking ('belly rubbing') of pigs by a human reduces EEG total power and increases EEG frequencies. *Behavioural Brain Research*, *374*, 111892. https://doi.org/10.1016/j.bbr.2019.04.006
- Rault, J.-L., Waiblinger, S., Boivin, X., & Hemsworth, P. (2020). The Power of a Positive Human– Animal Relationship for Animal Welfare. *Frontiers in Veterinary Science*, 7. https://www.frontiersin.org/article/10.3389/fvets.2020.590867
- Schmied, C., Boivin, X., & Waiblinger, S. (2008). Stroking Different Body Regions of Dairy Cows: Effects on Avoidance and Approach Behavior Toward Humans. *Journal of Dairy Science*, 91(2), 596–605. https://doi.org/10.3168/jds.2007-0360
- Sueur, J., Aubin, T., & Simonis, C. (2008). Seewave, a free modular too for sound analysis ans synthesis. *Bioacoustics*, *18*(2), 213–226. https://doi.org/10.1080/09524622.2008.9753600
- Tallet, C., Linhart, P., Policht, R., Hammerschmidt, K., Šimeček, P., Kratinova, P., & Špinka, M.
 (2013). Encoding of Situations in the Vocal Repertoire of Piglets (Sus scrofa): A Comparison of Discrete and Graded Classifications. *PLOS ONE*, *8*(8), e71841.
 https://doi.org/10.1371/journal.pone.0071841
- Tallet, C., Sy, K., Prunier, A., Nowak, R., Boissy, A., & Boivin, X. (2014). Behavioural and

physiological reactions of piglets to gentle tactile interactions vary according to their previous experience with humans. *Livestock Science*, *167*, 331–341. https://doi.org/10.1016/j.livsci.2014.06.025

- Tallet, C., Veissier, I., & Boivin, X. (2009). How does the method used to feed lambs modulate their affinity to their human caregiver? *Applied Animal Behaviour Science*, 119(1), 56–65. https://doi.org/10.1016/j.applanim.2009.03.012
- Taylor, A. M., & Reby, D. (2010). The contribution of source–filter theory to mammal vocal communication research. *Journal of Zoology*, 280(3), 221–236. https://doi.org/10.1111/j.1469-7998.2009.00661.x
- Titze, I. R., & Martin, D. W. (1998). Principles of Voice Production. *The Journal of the Acoustical Society of America*, 104(3), 1148–1148. https://doi.org/10.1121/1.424266
- Turner, D. C. (2017). A review of over three decades of research on cat-human and human-cat interactions and relationships. *Behavioural Processes*, 141, 297–304. https://doi.org/10.1016/j.beproc.2017.01.008
- Villain, A. S., Guérin, C., Noûs, C., & Tallet, C. (2022). The use of pig vocalization structure to assess the quality of human-pig relationship. Portail Data INRAE, V1. https://doi.org/10.15454/RTBO3O
- Villain, A. S., Hazard, A., Danglot, M., Guérin, C., Boissy, A., & Tallet, C. (2020). Piglets vocally express the anticipation of pseudo-social contexts in their grunts. *Scientific Reports*, 10(1), Article 1. https://doi.org/10.1038/s41598-020-75378-x
- Villain, A. S., Lanthony, M., Guérin, C., & Tallet, C. (2020). Manipulable Object and Human Contact: Preference and Modulation of Emotional States in Weaned Pigs. *Frontiers in Veterinary Science*, 7, 577433. https://doi.org/10.3389/fvets.2020.577433
- Weerd, H. A. van de, & Day, J. E. L. (2009). A review of environmental enrichment for pigs housed in intensive housing systems. https://doi.org/10.1016/j.applanim.2008.08.001





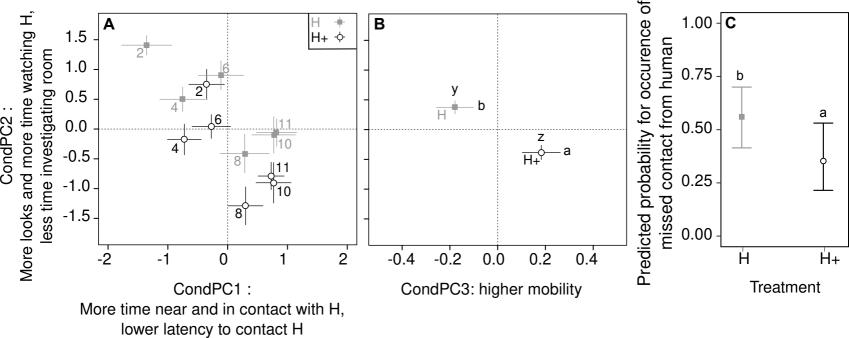


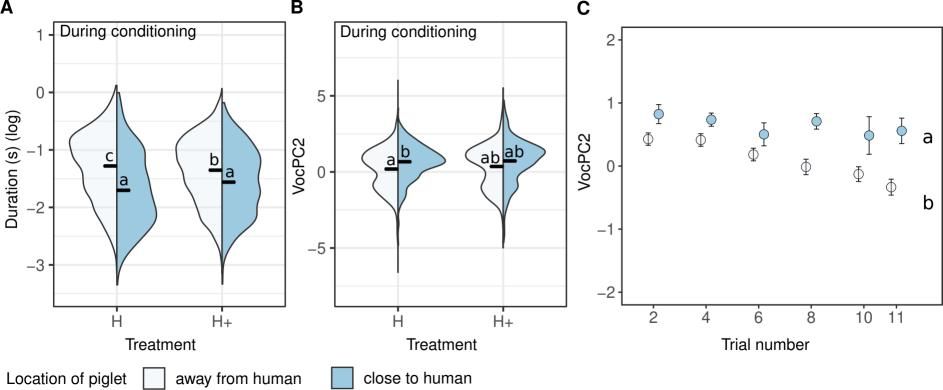
away from human

Location of piglet

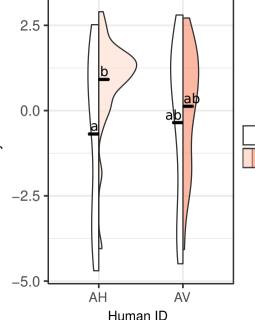
H close to human

H+





ReuPC1: More time near and in contact with H, lower latency to contact H



H H+