- 1 On-farm hatching and contact with adult hen post hatch induce sex-
- dependent effects on performance, health and robustness in broiler 2
- chickens 3
- 4 5 L. A. Guilloteau^{a*}, A. Bertin^b, S. Crochet^a, C. Bagnard^c, A. Hondelatte^c, L. Ravon^c, C.
- 6 Schouler^d, K. Germain^c, A. Collin^a

- 8 ^a INRAE, Université de Tours, BOA, 37380 Nouzilly, France
- 9 ^b CNRS, IFCE, INRAE, Université de Tours, PRC, 37380 Nouzilly, France
- ^c INRAE, EASM, 17700 Surgères, France 10
- d INRAE, Université de Tours, ISP, 37380 Nouzilly, France 11

12

13

14 15

*Corresponding author: Laurence Guilloteau. Email: Laurence.Guilloteau@inrae.fr

16

17

18

Abstract

- 19 To improve the early perinatal conditions of broiler chicks, alternative hatching systems
- have been developed. On-farm hatching (OFH) with an enriched microbial and 20
- 21 stimulating environment by the presence of an adult hen is a promising solution. Day-
- 22 old chicks were allotted within five hatching and rearing conditions: OFH, conventional
- hatchery (CH), CH and post-hatching treatment with antibiotics (CH + AB), as well as 23
- both hatching systems with an adult hen at hatching (OFH + H, CH + H). To challenge 24

the robustness of chickens, they were exposed on D27 to suboptimal rearing conditions by combining for 4 h transport in boxes in a new room at a lower temperature and fasting. On their return to the original room, the chicken density was increased, and birds were orally vaccinated with the Gumboro vaccine. The impacts of these conditions on hatchability, chick quality score, performance, health and robustness were determined. The OFH chick body weights (BWs) were significantly greater than those of CH chicks at hatching. Whereas there was no effect of hatching conditions, the presence of hens decreased the hatchability rate, the quality score of OFH chicks and increased mortality at hatching. Treatment of CH chicks with antibiotics (CH + AB) temporarily decreased chicken BW at D19, but the feed conversion ratio (FCR) was not modified. At D19, OFH chicks had the highest BW compared to the other groups, and the presence of hens at hatching harmed chicken BW regardless of the hatching condition and FCR. An interaction between the effect of experimental rearing conditions and chicken sex was observed later for BW. In males, the OFH chickens were the heaviest compared to the other groups at D34 but not at D56. The presence of hens negatively impacted CH chicken BW at D56. In females, there was no effect of hatching condition on the BWs at D34 and D56, and the presence of hens had a positive impact on OFH chicken BW. There was no effect of hatching conditions on health parameters. In conclusion, the OFH system was a hatching system at least equivalent to the CH system. The presence of the hen at hatching and during the chick start-up phase on performance interacted with the hatching condition and the sex of the chickens.

25

26

27

28

29

30

31

32

33

34

35

36

37

38

39

40

41

42

43

44

45

Introduction

48

49

50

51

52

53

54

55

56

57

58

59

60

61

62

63

64

65

66

67

68

69

70

The integrated management of poultry health includes maintaining health, welfare and performance throughout the life of animals. This is an even greater challenge in a global context of reducing the risk of antimicrobial resistance. One axis in the Ecoantibio 2017 plan (Ecoantibio 2, 2017) concerns the development of alternatives to avoid the use of antibiotics. In this context, new poultry rearing systems are being developed, particularly for the perinatal period. In poultry, the perinatal period is a stressful period for broiler chicks, which includes the hatching phase and major physiological changes to adapt to new food resources and environments. In hatcheries, chicks hatch between 19 and 21 days of incubation. They often stay more than 12 hours in the hatcher, under optimal temperature, without light and usually without access to feed and water until placement in farm buildings. The fasting period of the chicks is further increased by the time needed for hatchery processing, transportation duration and unloading at the farm, which might last up to the first 72 h after hatching. Even though chicks can use energy reserves from their yolk sac (van der Wagt et al., 2020), these conditions induce immediate and long-lasting metabolic changes (Beauclercq et al., 2019; Foury et al., 2020), behavioural impacts by increasing fear responses (Jessen et al., 2021) and consequences on chicken development, performance and welfare (de Jong et al., 2017). To improve the early perinatal conditions of chicks, alternative hatching systems have been developed. On-farm hatching provides the chicks with immediate access to feed and water according to their needs and avoids the exposure to stressors encountered in conventional hatcheries (van de Ven et al., 2009). Eggs incubated for 18 days are transported to the farm and placed either in trays or in the litter where they hatch. The effects of these on-farm hatching systems on broiler health, welfare and performance were recently studied under commercial or more controlled conditions and had shown effects that are not always beneficial. Total mortality and footpad dermatitis in on-farm hatched (OFH) chicks were lower compared to conventionally hatched (CH) fastgrowing broiler chickens (de Jong et al., 2019; 2020; Giersberg et al., 2021; Jessen et al., 2021). However, day-old chick quality was worse and breast myopathy prevalence was higher for OFH than CH chickens (de Jong et al., 2019; Souza da Silva et al., 2021). Chicken activity and general behaviour were little affected by the hatching system, with fast-growing OFH chickens being more fearful and less active than CH chickens (Giersberg et al., 2020). Slower-growing broiler chickens hatched in organic farms tended to express less general fearfulness than CH chickens (Jessen et al., 2021a). A positive effect on growth performance was observed during the first week of life until 21 days in OFH and CH fed at the hatchery compared to CH chickens (de Jong et al., 2020), and longer when parent flocks were young (Souza da Silva et al., 2021). Maintaining optimal health, welfare and performance of chickens is highly dependent on the gut physiology in interaction with the microbiota and mucosal immune system (Fortun-Lamothe et al., 2023). Antibiotics have been largely used in poultry production to improve performance. Growth promotion induced by antibiotics is associated with effects on the caecal microbiome at taxonomic, metagenomic, and metabolomic levels, which might be targeted via its contribution to host-microbiota crosstalk, particularly by acting on the gut barrier function (Broom, 2018; Plata et al, 2022). However, growing concerns about the increase of antimicrobial resistance in farm animals led to changes

71

72

73

74

75

76

77

78

79

80

81

82

83

84

85

86

87

88

89

90

91

92

93

96 poultry feed, which resulted in their suppression in 2006 (Council Directive 96/22/EC: Axis 2 and measure 19 of the EcoAntibio2017 plan). 97 98 Greater attention to the environment during the chick postnatal period, especially the 99 microbial environment, is key to optimising the gut barrier function and more broadly 100 the health and welfare of the chickens and their performance. Naturally, chicks hatch 101 in contact with an adult hen who is a donor of microbiota and a model of learning and 102 maternal care (Edgar et al., 2016). Early implantation of adult microbiota into the chick 103 digestive system accelerates the maturation of the microbiota and immune system 104 (Volf et al., 2016; Broom & Kogut, 2018; Meijerink et al., 2020). In addition, chicks 105 reared in the presence of their mothers are less fearful than those raised without their 106 mothers and develop more behavioural synchrony (Perré et al., 2002), even though 107 hen genetics has a strong effect on chick behaviour, with commercial lines being less 108 maternal (Hewlett et al., 2019). The combination of a new hatching system like OFH 109 with an enriched microbiota and stimulating environment from the presence of an adult 110 hen is a possible solution for chick conditions to be improved and could contribute to 111 poultry health and welfare and product quality. 112 In this study, we analysed the benefits/risks of hatching systems (conventional hatcher, 113 on-farm hatching), with the presence of an adult hen (OFH + H, CH + H) or not (OFH 114 and CH) on hatchability and chick quality scores. We also explored the effects of these 115 hatching conditions and the presence of an adult hen with chicks on performance, 116 health and robustness in suboptimal rearing conditions. The combination of CH and post-hatching treatment with antibiotics (CH + AB) was added as an experimental 117 118 control group of antibiotic growth promoter use.

in EU and national legislation governing the use of antibiotics as growth promoters in

121

122

123

124

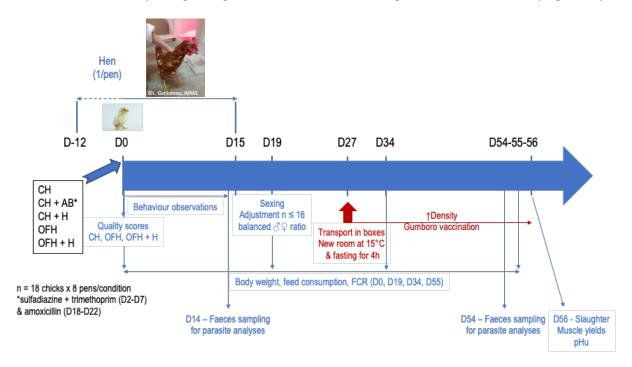
125

127

Animals, Materials and methods

Experimental design

The experimentation consisted in combining different hatching conditions, chick starting with or without hens, as well as variable rearing conditions (with or without antibiotic treatment) integrating a multifactorial challenge for all conditions (Figure 1).



126 Figure 1. Experimental Design

- Hatching conditions: conventional hatchery (CH), CH + antibiotics treatment (CH +
- AB), CH + hen (CH + H), on-farm hatching (OFH), OFH + hen (OFH + H).

129 Hatching conditions

- 130 Certified JA 757 18-day embryonated eggs (Galina Vendée, Essarts-en-Bocage,
- France) were either placed at 37.6°C with 75% relative humidity and no light in a

conventional hatchery (CH) or laid directly in the litter of the pens under infrared heat lamps to allow on-farm hatching (OFH). The average temperature of the eggs in the litter was 37.9°C and under 20 h light per day until OFH chick hatching. The ambient room temperature was maintained at 25 °C with a fan heater. Day-old CH chicks were transported for one hour in a transport van before placement in pens to simulate conventional hatchery processing, which has been described to have long-term deleterious effects on fear response when combined with delayed nutrition (Hollemans et al., 2018). The time when CH chicks were placed under heat lamps in pens was considered D0 as well as for the OFH chicks already in place. Temperature under heat lamps was decreased from 35–38 °C to 31–32 °C from D0 to D3, then 29–30 °C from D4 to D6 and 26–27 °C from D7 to D13. The light cycle was 20 h light at the CH chick placement or until hatching time for OFH chick (D0), 13 h light on D1 (increased dark time to promote maternal behaviour of hens (Richard-Yris & Leboucher, 1987)), 18 h on D2 and 16 h on D3 and during the rearing period with minimum 20 lux on 80% of the lighted surface.

Starting period of chicks in contact with hens

Sixteen Lohmann Brown hens, acting as natural gut microbiota donors and adult presence, were obtained from a local commercial egg-laying hen farm (La cabane à Chiron, Benet, France). The hens were aged 31 weeks, vaccinated against Marek Disease Virus (MDV), Infectious Bursite Disease Virus (IBDV) and Infectious Bronchitis Virus (IBV) infections, and were sanitary controlled and declared free of *Mycoplasma gallisepticum*, *Mycoplasma synoviae*, *Chlamydia psittaci* and *Salmonella pullorum*

154 gallinarum. Only Ascaris and Heterakis parasites were detected at a very low level in 155 hen faeces. 156 Each hen was placed separately in a wire-latticed pen (3 m²) in the experimental pens 157 described above with a nest box, perch, feed and water ad libitum (Figure 2A). Hens 158 were accustomed to their new environment for 12 days, fed with a standard rearing 159 diet for laying hens (30099G25, Arrivé Nutrition Animale, Saint-Fulgent, France) and 160 allowed to deposit faecal and caecal materials and thus microbiota on litter. An egg 161 was always left in the nest to encourage brooding behaviour. The room temperature was 25 °C and the artificial photoperiod was 16 h L:8 h D before egg deposition, 20 h 162 163 L:4 h D during hatching and the same programme as the chicks afterwards. Two days before chick arrival or egg hatching, a wire-latticed space (101 x 50 cm) for chicks was 164 165 placed in their pen (Figure 2B). Eighteen-day embryonated eggs were laid under 166 infrared heat lamps to allow on-farm hatching (OFH) (Figure 2C). Eight hens were used 167 for 8 groups of 18 OFH chicks, and eight hens were used for 8 groups of 18 CH chicks. 168 On D0, day-old CH chicks were placed under the pen's wire-latticed space, and OFH 169 chicks were already under this space. Chicks and hens were in visual and auditory 170 contact for a few hours. Then hens were deprived of feed and water from the morning. 171 When lights were switched off, the hens were shut up in their nest boxes, and chicks 172 were placed under each hen as gently as possible for 11 h without any feed and water. 173 Chicks and hens were put physically together in the closed nest for the night to promote 174 maternal behaviour and the acceptance of chicks (Richard-Yris & Leboucher, 1987).

The nest was made of wire mesh covered with a tarpaulin and placed on shavings.

The following morning, one hour before the lights were switched on, the nest-box

175

176

177

The lenewing merming, one near select and nighter word emicrosa en, and near sex

tarpaulins were taken away to allow free access to the whole pen. The nest was

present throughout the hen's stay. Free in-access feed and water were placed under wire-latticed space for chicks (Figure 2D), not accessible for hens, and in raised troughs for hens, not accessible for chicks. Chicks could get in and out wire-latticed space as they pleased. Hens were present with chicks for two weeks, the critical period for chick start, and removed on D15. Weight and clinical examinations of the hens were recorded the day before they were installed in the pens and, on D15, when they were removed.




Figure 2. Experimental design of chick starting period in contact with hens.

A. Hen wire-latticed (3 m²) with nest box (width 23 cm, length 35 cm, height 40 cm), perch, and free in access feed and water. B. Wire-latticed space (101 x 50 cm) for chicks within the hen pen. C. Eighteen-day embryonated eggs laid under infrared heat lamps in the chick wire-latticed space and in presence with hen. D. Chicks under the wire-latticed space with the possibility to get in and out, and to have free in access feed and water.

Rearing conditions

188

189

190

191

192

193

194

195

196

197

198

199

200

201

202

203

204

205

206

207

208

209

210

Seven hundred twenty-day-old among which 432 were from a conventional hatchery (CH) and 288 were hatched on-farm (OFH), were allocated into five groups: CH, CH + antibiotics treatment (CH + AB), CH + hen (CH + H), OFH, OFH + hen (OFH + H) (Figure 1). Each group was randomly placed in the room, repeated in eight pens (18 chicks/pen, 3 m²). Antibiotic treatment was only applied in chick drinking water for the CH + AB group: ADJUSOL® TMP SULF Liquid (25 mg/kg sulfadiazine and 5 mg/kg trimethoprim, VIRBAC, CARROS, France) for 5 days (D2–D6) and SURAMOX 50 (400 mg/10 kg, i.e. 20 mg/kg amoxicillin, VIRBAC) for 5 days (D19-D23). Sex was determined on D19 and the number of chickens was adjusted to a maximum of 16 per pen, keeping a balanced ratio between males and females. On D27, chickens were exposed for 4h transport in boxes to a new room at a lower temperature (15 °C instead of 25 °C) and feed deprivation. On their return to the original room, the pen size was reduced from 3 m² to 1.5 m² to increase chicken density, and birds were orally vaccinated with the live Gumboro vaccine in drinking water (HIPRAGUMBORO® - G97, HIPRA FRANCE, Saint-Herblain, France). These conditions are stress factors that chickens may encounter on farms; the objective was to expose chickens to suboptimal

rearing conditions. Chickens had ad libitum access to water and to feed without any anticoccidial drugs. They were fed with a standard starter diet (raw energy = 4462 kcal/kg, crude protein = 23.91%) until D19, then a grower diet from D20 to D34 (4527 kcal/kg, crude protein = 20.51%) and a finisher diet from D35 to D56 (4600 kcal/kg, crude protein = 19.98%). A wire mesh platform and a perch were used for environmental enrichment.

Chick quality scores

Chick quality scores were determined at placement in the pen for CH chicks (D0), corresponding to 21 days of incubation for OFH chicks, on 24 to 25 chicks from the three treatments: CH (at the entrance into the pens), OFH and OFH + H (after hatching within their pen). They were macroscopically defined according to the grid of Tona (Tona et al., 2003) and modified by adding several other parameters (Guinebretière et al., 2022). Briefly, the chicks were scored on a total score of 110, including scores of posture (on 5), down (on 5), legs (on 6), red dot on the beak (on 10), grouped into an "appearance" score (on 26); activity (on 6), eyes (on 16), leg joint inflammation (on 5) and leg dehydration (on 5) were grouped into a "tiredness" score (32), and finally, retracted yolk (on 12), navel (on 12), remaining membrane (on 12), and remaining yolk (on 16) were grouped in an "abdomen" score (on 52).

Behavioural observations

233

234

235

236

237

238

239

240

241

242

243

244

245

246

247

248

249

250

251

252

253

254

255

The scan sampling method was used to follow the behaviour of hens and chicks on days 2, 5, 6, 7, 8, 9, 12, 13 and 14 with the following repertoire: resting (the hen is lying or standing still, eyes closed and without chicks), maintenance (preening, scratching, stretching), feeding behaviour (the hen is eating or drinking), locomotion, exploration (the hen is scratching or pecking at the ground or the environment), observation (the hen is observing the environment with neck movements), maternal behaviour (the hen is making food offering to the chicks, the hen is expressing maternal calls, the hen is brooding the chicks by lying down and spreading her wings), fear behaviour (the hen is flying or running from the experimenter, freezing, alert), agonistic behaviour (the hen is chasing the chicks, the hen is pecking the chicks, others (punctual behaviours like vocalisations). To characterise hens' behaviour towards the chicks, each hen was categorised according to the frequencies of agonistic or maternal behaviours. We defined three categories: 1) maternal (M): the hens expressed only maternal behaviours towards the chicks; 2) tolerant (T): the hens expressed both maternal and agonistic behaviours towards the chicks or less than 5% of scans with maternal behaviour; 3) aggressive (A): the hens rejected the chicks and expressed only agonistic behaviour towards them. To evaluate the proximity between chicks and hens, the experimenter also recorded the localisation of four chicks randomly tagged at D0 per pen and the hen within the pen. To that end, the pen was virtually divided into four zones (Figure 3). The observations were conducted between 10 AM and noon and between 3 and 5 PM by the same experimenter. The experimenter walked slowly in front of each pen and recorded the behaviour of the hen and the localisation of the four tagged chicks every eight minutes (approximately), with a total of 10 scans per hen per day and 177 scans per hen for the whole period of observation.

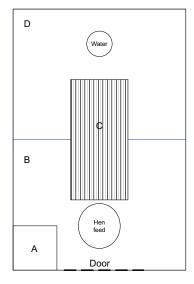


Figure 3. Schematic representation of the pen $(3m^2)$ with the zones used to locate the four tagged chicks and the hen during behavioural observations; A: the nest (23 cm wide x 35 cm long x 40 cm high), B and D: two halves of the pen and C: the wire-latticed space for the chicks $(101 \times 50 \text{ cm})$.

Performance

Body weight (BW) was measured at D0, D19, D34 and D55. Feed consumption was measured in each pen for the periods between D0–D19, D19–D34 and D34–D55, and then used to calculate the feed conversion ratio (FCR) as the feed consumption-to-BW gain ratio per pen during both periods and the entire rearing period. At D56, 16

identified males per group were slaughtered, and *pectoralis major* and *pectoralis minor* (breast) muscles were weighed to calculate their yields relative to BW and ultimate pH. Ultimate pH was measured as the pectoralis major pH 24 hours after slaughter.

Health parameters

Droppings deposited on pen litter were collected on D14 and D54 and analysed for parasite detection (*Coccidia*, *Ascaris* and *Heterakis*). Five grams of droppings were homogenised in 70 mL of flotation solution (0.36% of sodium chloride). The mixture was then filtered and pressed through a tea strainer (small mesh) to extract as much of the liquid part as possible. A homogeneous sample was deposited into a McMaster cell counter, and after 5 min of rest, the oocysts and nematode eggs were counted, and their number was expressed per gram of droppings (OPG). Health disorders, mortality and causes of death were registered during the experiment.

Statistical analyses

Hatching rates between hatchery and on-farm hatchings were compared using chisquared tests. Chick quality parameters were analysed by a non-parametric Kruskal-Wallis test, considering the treatment (CH, OFH and OFH + H), followed by Mann-Whitney post hoc tests. A 2-way ANOVA was then carried out to test the effects of the experimental group, the sex and their interaction on performance. The statistical model used was then: $Y_{ij} = \mu + a_i + b_j + ab_{ij} + e_{ij}$ where Y_{ij} is the dependent variable, μ the overall mean, a_i the Experimental group (CH, CH + AB, CH + H, OFH, OFH + H), b_j the Sex effect, ab_{ij} the two-by-two interaction and e_{ij} the residual error term. When there

was an interaction between variables, a Fisher (LSD) test was used to determine the statistical significance of the difference. Differences were considered significant when p-values < 0.05 and a tendency for 0.05 < p < 0.1. Analyses were performed using XLSTAT software (version 2015, Addinsoft, Paris, France).

Behavioural data did not meet the assumption of normality and homogeneity of variances. Non-parametric Mann-Whitney U-tests were used on the mean percentage of scans per behavioural category to compare the behaviour of hens in contact with CH chicks to the hens in contact with OFH chicks. To compare the proximity of CH and OFH chicks towards the hen, Mann-Whitney U tests were conducted on the mean number of tagged chicks located in the same area of the pen as the hen over the 177 scans recorded per hen.

Results

Hatchability and chick quality

308 Hatchability

For conventional hatchers, 97.7% of CH fertile eggs hatched at E21 and 97.2% \pm 4.2% of OFH fertile eggs hatched at E21 in pens. The presence of hens had a significant impact on the OFH condition (p = 0.034). In the presence of hens, 86.8% \pm 11.9% of OFH + H chicks hatched at E21. Unhatched eggs were mainly found in the pens with aggressive hens (9/11) or in the OFH pens next to those with aggressive hens (4/4). No mortality of CH chicks or OFH chicks was observed at hatching, whereas 5.6% \pm 5.9% (from 0 to 16.7% according to the pen) OFH + H chicks died or were removed at

hatching (n = 10) due to three hens' aggressiveness or another reason. Only 3.6% (2/56) of chicks had residual yolk sacs at the age of 20 days (one CH and one CH + AB) and no yolk residue was found at 56 days.

Quality scores of chicks

No difference was shown due to the hatching conditions (p > 0.05) on the total quality scores, with good scores in the three groups considered (OFH: 96.2 ± 1.5 , CH: 97.3 ± 1.5 ; CH+H: 95.1 ± 1.7). However, the subtotal score of the appearance was impacted by treatment whereas the subtotal scores for tiredness and abdomens of the chicks were unaffected by treatment (p > 0.05, data not shown). Indeed, whereas the subtotal score for appearance was not different between CH chicks or OFH chicks, it was deteriorated by the presence of the hen within the hatching pen in OFH + H compared to OFH chicks (p = 0.01) (Figure 4).



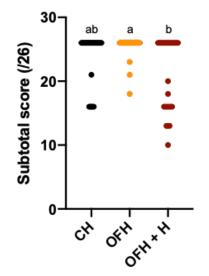


Figure 4. Chick appearance subtotal score at the placement in the pen according to hatching conditions; appearance scores noted on 26 included scores of posture (on

5), down (on 5), legs (on 6), and a red dot on the beak (on 10); n = 24 to 25 chicks/hatching condition; conventional hatchery (CH), on-farm hatching (OFH), OFH + hen (OFH + H)

342

343

344

345

346

347

348

349

350

351

352

353

339

340

341

Behavioural observations

Because 3 hens (1 OFH + H and 2 CH + H) were very aggressive and injured their chicks, they were removed from the pens (the following day after the overnight physical contact with chicks, when they had access to the whole pen even if the chicks had access to their own space) and the later behavioural analysis. However, the chicks were kept in the analysis as they were in contact with their hen during hatching and with the microbiota the hen deposited in the pen. There was no significant difference in the behaviour of the hens, regardless of the hatching condition of chicks, except for the frequency of the behaviour "observe"; OFH hens tended to observe their environment less than CH hens (Additional file: Table S1).

Hen

behaviour

Agonistic

Rest/Comfo rt

Fear

Feeding

Table S1. Behaviour of hens according to the chick hatching conditions

P-value

0.550

0.181

0.384

0.731

0.146

354	
355	

356357358

359

360

Observation $17.53 \pm 7.45 \ 9.52 \pm 4.76$ **0.045**

Hatching conditions

 $17.72 \pm 7.1631.16 \pm 22.74$

 $7.07 \pm 3.39 \quad 4.92 \pm 1.95$

 $18.10 \pm 4.5219.45 \pm 11.56$

OFH

 1.37 ± 0.72

CH

 2.54 ± 3.74

Locomotion 6.78 ± 4.12 3.39 ± 2.95

Exploration $22.62 \pm 7.62 \, 19.77 \pm 10.78$ 0.656 Maternal 1.32 ± 1.94 3.39 ± 7.98 0.732 Others 6.32 ± 2.31 7.02 ± 7.02 0.470

CH = conventional hatchery (n = 6); OFH = hatching on-farm (n = 7)

Behaviour observations (mean ± SD of scan percentage over 9 days)

p-value < 0.05 = significant difference between hatching conditions (Mann-Whitney U-test)

Hens' behaviour towards the chicks was categorised according to the frequencies of agonistic or maternal behaviours. Two hens were defined as maternal, six were tolerant, and five were aggressive among the 13 hens analysed (Table 1).

Table 1. Classification of hen according to the frequencies of maternal or agonistic behaviours expressed towards chicks

Hatching	Hen bel	naviours	Catagory
conditions	Agonistic	Maternal	Category
CH1	7.91 ± 0.27	0	А
CH2	0	0.57 ± 0.07	Т
СН3	0.56 ± 0.07	0.56 ± 0.07	Т
CH4	0	5.08 ± 0.22	М
CH5	0	1.69 ± 0.13	Т
CH6	6.78 ± 0.25	0	Α
OFH1	1.13 ± 0.11	0	Α
OFH2	0	21.47 ± 0.41	М
OFH3	1.69 ± 0.13	0.56 ± 0.07	Т
OFH4	1.69 ± 0.13	0.56 ± 0.07	Т
OFH5	1.13 ± 0.11	1.13 ± 0.11	Т
OFH6	1.69 ± 0.13	0	Α
OHF7	2.26 ± 0.15	0	Α

CH = conventional hatchery; OFH = on-farm hatching

Behaviour observations (mean ± SD of scan percentages over 9 days)

A = Agressive

T = Tolerant

M = Maternal

The mean number of chicks observed in the same area as the hen did not differ significantly between CH (0.42 \pm 0.14, n = 6) and OFH (0.39 \pm 0.21; n = 7) chicks (p > 0.05).

386

387

388

389

390

391

392

393

394

395

396

397

398

399

400

401

402

403

404

405

383

384

385

Performance

Hatching conditions significantly influenced chick BW from hatching to slaughter age. The OFH chick BW was significantly greater than that of all CH chicks at hatching, whether hens were present or not (p \leq 0.002, Figure 5). A sex effect was observed from D19 onwards; male chicken BWs were greater than those of females (males: 503 \pm 46g, females: 469 \pm 37g, p = 0.0001). Treatment of CH chicks with antibiotics temporarily decreased chicken BW at D19 (p = 0.035) (Figure 5) due to a decrease in weight gain in females (Table 2) compared to CH chickens, while feed intake (data not shown) and FCR were not different (Table 2). At D19, OFH chickens had the best BW compared to all other groups of chicks (p ≤ 0.0003) (Figure 5) and the best weight gained per chicken (Table 2). At this time, the presence of hens at hatching with CH and OFH chicks had a remnant negative impact on chicken BW regardless of the hatching condition (p < 0.0001), as well as on weight gain and FCR for the period D1-D19 (Table 2). Both the feed intake per chicken (CH: 624 ± 12g^a, CH + AB: 600 ± $27g^{ab}$, CH + H: $603 \pm 25g^{bc}$, OFH: 652 ± 33^{a} , OFH + H: 615 ± 34^{c} , p = 0.001) and the weight gained per chicken (Table 2) decreased compared to the other groups, and the FCR increased (Table 2). An interaction between the effect of the experimental group and chicken sex on BW was observed later at D34 (p = 0.012) and D56 (p = 0.022) on BW, even though the FCR was not affected (Table 2). At D34, a week after the

challenge, the OFH male chickens were the heaviest compared to the other groups (p ≤ 0.033) and the best weight gain (Table 2). The presence of hens at hatching harmed chicken BW (p ≤ 0.0004), regardless of the hatching condition (Figure 6A) and the FCR was not affected (Table 2). In females, there was no effect of hatching condition or presence of hens on the BW at D34 (Figure 6A). At slaughter age (D56), there was no effect of hatching condition on the male chicken BW, but the presence of hens at hatching harmed CH chicken BW (p = 0.0008) (Figure 6B) and weight gain for the period D34 – D56 (Table 2). There was a pen effect in CH + H (p = 0.016) and OFH + H chickens (p = 0.001), the pen with the lightest CH + H males was in the presence of an aggressive hen, and the heaviest OFH + H males were in a pen in the presence of a tolerant hen, but all combinations were observed (Additional file: Figure S1). In females, there was no effect of the hatching condition on the BW. The presence of hens at hatching had a positive impact on OFH female chickens compared to CH female chicken BW (p = 0.0096), with the OFH + H chickens being the heaviest compared to the other CH female conditions (Figure 6B), and having the best weight gain for the period D34 – D56 (Table 2). There was no significant pen effect between CH + H and OFH + H female chickens (p = 0.447).

406

407

408

409

410

411

412

413

414

415

416

417

418

419

420

421

Table 2. Performance according to the experimental group of chicks

_						Weight	gain (g)					
Day ranges	Female				P-value	Male				- P-value		
-	СН	CH + AB	CH + H	OFH	OFH+H	P-value	СН	CH + AB	CH + H	OFH	OFH+ H	P-value
D0 - D19	437 ± 26b	425 ± 30c	407 ± 33d	451 ± 29a	414 ± 42cd	< 0.0001	474 ± 36b	468 ± 29b	436 ± 40c	488 ± 44a	437 ± 50c	< 0.0001
D19 - D34	683 ±58b	$680 \pm 62b$	694 ± 72ab	702 ± 57ab	712 ± 77a	0.046	801 ± 89bc	822 ± 83ab	778 ± 90c	837 ± 69a	816 ± 67ab	0.002
D34 - D55	1104 ± 13b	1127 ± 15b	1134 ± 15b	1122 ± 95b	1217 ± 16a	< 0.0001	1485 ± 17a	1437 ± 17ab	1409 ± 18b	1481 ± 16a	1501 ± 16a	0.030

Day rangos		Fee	d conversion ratio	(g/g)		P-value
Day ranges	СН	CH + AB CH + H OFH		OFH + H	r-value	
D0 - D19	1.370 ± 0.024c	1.350 ± 0.066c	1.416 ± 0.049ab	1.388 ± 0.022bc	1.447 ± 0.035a	0.001
D20 - D34	1.807 ± 0.030	1.773 ± 0.042	1.769 ± 0.039	1.795 ± 0.035	1.787 ± 0.057	0.355
D35 - D55	2.194 ± 0.091	2.213 ± 0.055	2.188 ± 0.054	2.201 ± 0.049	2.141 ± 0.038	0.173
D0 - D55	1.904 ± 0.036	1.902 ± 0.025	1.913 ± 0.040	1.910 ± 0.022	1.912 ± 0.015	0.924

Experimental group: conventional hatchery (CH), CH + antibiotics treatment (CH + AB), CH + hen (CH + H),

on-farm hatching (OFH), OFH + hen (OFH + H)

Values are expressed as mean ± standard error

423

424

425

426

427

a,b,c, d Different letters correspond to significant differences between treatment groups

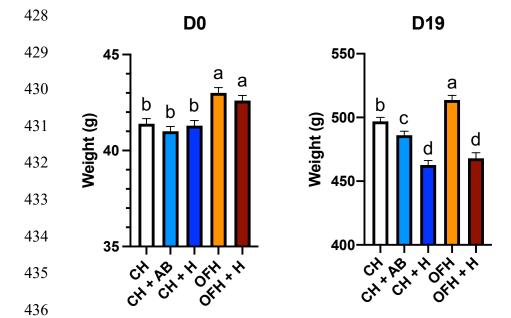
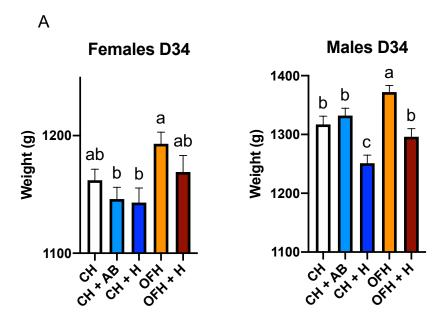


Figure 5. Body weight at D0 and D19 and according to the hatching conditions: conventional hatchery (CH), CH + antibiotics treatment (CH + AB), CH + hen (CH + H), on-farm hatching (OFH), OFH + hen (OFH + H); values are expressed as means ± standard error; different letters correspond to significant differences between treatment groups



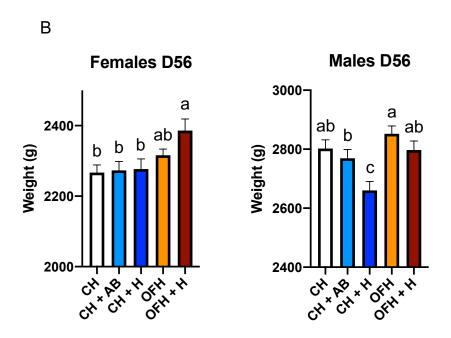


Figure 6. Weight at D34 (A) and D56 (B) of male and female chickens according to the hatching conditions: conventional hatchery (CH), CH + antibiotics treatment (CH + AB), CH + hen (CH + H), on-farm hatching (OFH), OFH + hen (OFH + H); values are expressed as mean ± standard error: different letters correspond to significant differences between treatment groups



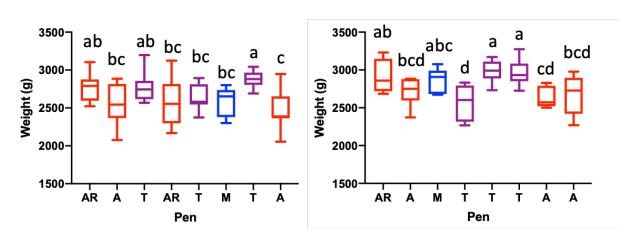


Figure S1. Body weight at D56 of male chickens according to the behaviour of the hen present at the starting period, M: maternal, T: tolerant, A: aggressive, AR: aggressive and removed from the pen; CH + H: chicks hatched in the hatchery and in the presence of hens; OFH + H: chicks hatched on-farm in the presence of hens; median \pm SD (n \leq 9).

Breast weight was not affected by the hatching conditions (6.99 \pm 0.06, p = 0.357) and ultimate pH was not modified either (5.7 \pm 0.1, p = 0.951).

Health and robustness

Coccidia was detected in variable amounts in the droppings of all the pens at D54 (200–85500 OPG) without any significant effect of the hatching conditions in the presence of hen or not (p = 0.606). No clinical signs were observed during the experiment. In all hatching conditions combined, the viability rate of the chickens was 95.3%. The mortality rate during the whole experiment was 3.19% (23/720). Seventeen

chicks died during the first week of life, 11 OFH + H and 5 CH + H in the presence of hens and one OFH chick for an unknown reason. Six CH chickens died during the rest of the experiment, five of which were due to heart problems (2 CH, 1 CH + AB, 2 CH + H) and one to unknown causes (CH + H). Eleven chicks were additionally eliminated after hatching in pens in the presence of hens (4 at D1, 4 at D2, and 1 at D4) and two later (D33 and D55) for morphological reasons.

Discussion

New hatching systems are being developed in Europe, and the enrichment of the rearing environment is also in full development, notably by optimising the microbial environment of the chicks to limit the use of antibiotics. In this study, we analysed the benefits/risks of hatching systems (OFH and CH, treated with antibiotics or not) and of the presence of an adult hen or not on hatchability, chick quality score, performance, health and robustness.

Hatching conditions

The hatching conditions compared within the present study concerned a combination of environmental parameters diverging for both hatching conditions (hatcher or onfarm), from the light regimen to the hatching temperature and the relative humidity, and the egg position. Additionally, there was a partial contact with the litter through the floor-hatching device compared to the hatcher crate. The BW of OFH-certified JA757 chicks was significantly greater than that of CH chicks at hatching, even though the hatchability rate and the quality score of chicks were comparable between the two conditions, and no mortality was reported. These results agree with other studies

performed on larger number of fast-growing broilers in terms of BW, but not in terms of chick quality, which was lower in OFH chicks than in CH chicks (de Jong et al., 2020; Souza da Silva et al., 2021). In OFH-slow-growing organic broilers, BW was also reported greater, as well as the hatchability, and of lesser chick quality than that of CH chicks at hatching (Jessen et al., 2021a; Jessen et., 2021b). However, in our study, there was no effect of hatching conditions, but the presence of hens decreased the hatchability rate, the appearance quality score of OFH chicks and increased mortality at hatching. The negative effect on these indicators could be linked to the very few hens expressing a clear maternal behaviour towards the chicks (n = 2/16); some of them even showed agonistic behaviour. However, this genetic line was chosen because the studied practice could favour the possibility to use culled hens in breeding, and because of their rather tolerant behaviour, it may be possible to optimize their brooding behaviour. Improvements could be obtained by carrying it out in a season with days with greater light amplitudes (spring) to facilitate brooding behaviour, which was not the case in this study (winter), and by selecting hens with brooding behaviour to facilitate maternal behaviour (Shimmura et al., 2010). Light color and intensity are also known to influence social interaction between hens, and tuning both the color and the intensity could be a management strategy to decrease aggressive behaviour such as pecking but whose effects vary according to age, genetics and activities (Du et al, 2022). In addition, in our experimental design, the chicks had to feed under the wirelattice space, which was not accessible to the hen. As they obtained both food and warmth under this space, the hens probably did not have enough tactile stimulation from the chicks to fully express their maternal behaviour with no agonistic behaviour. Indeed, in addition to the physiological state, tactile stimulations from chicks play an

487

488

489

490

491

492

493

494

495

496

497

498

499

500

501

502

503

504

505

506

507

508

509

important role in the expression and maintenance of maternal behaviour in hens (Richard-Yris & Leboucher, 1987).

Starting period

513

514

515

516

517

518

519

520

521

522

523

524

525

526

527

528

529

530

531

532

533

534

Hatching conditions and the presence of hens for 15 days after placement significantly influenced chick performance during the starting period. At D19, OFH chicks had the highest BW compared to the other groups. No significant differences were observed in the behaviour of hens present with OFH and CH chicks, except for OFH hens, which were found to observe their environment less than CH hens. With our small sample size, this result could be explained by the behaviour of one OFH hen, which spent much of the time resting. The CH and OFH chicks did not differ in their proximity towards the hen. The mean number of chicks observed in the same area as the hen was very low (less than 1 chick), indicating that they were rarely in contact with the hen. However, chick performance was affected by the presence of the hens, including lower feed intake and consequently lower weight gain and higher FCR. This could be explained by the agonistic behaviour of some hens towards chicks, the attempt of the hens to eat the chick feed and the stress that this may have caused the chicks. Treatment of CH chicks with antibiotics, assessed as growth promoters, temporarily decreased chicken BW at D19, but FCR was not modified. This effect was not observed later, but growth promotion was not observed in CH chicks treated with antibiotics. This result is not in agreement with the use of antibiotics as growth promoters in farm animals, but the relative lack of published data on chicken performance limits knowledge of the actual effects of antibiotics on animal performance (Kumar et al., 2018; Broom, 2018; Plata et al, 2022). Their effects also result from their interaction with the microbiota and the variables chosen in the experimental studies.

The effects observed in farms are dependent on the sanitary conditions present, which are different from the much more controlled sanitary conditions in the experimental studies and may contribute to different effects of treatment with antibiotics.

Growth period

535

536

537

538

539

540

541

542

543

544

545

546

547

548

549

550

551

552

553

554

555

556

557

558

An interaction between the effect of hatching conditions and chicken sex was observed on BW after the challenge on D27. In males, the OFH chicken group was the heaviest compared to the other groups at D34 but not at D56. These results are consistent with a previous study that observed the beneficial effects of OFH on BW only until D21 (de Jong et al., 2020), and not until slaughter time, as reported in various studies when post-hatching feed deprivation time was at least 36 h (de Jong et al., 2017). This may reflect late compensatory growth in CH chickens that have feed deprivation after hatching. Indeed, weight gain between CH and OFH chickens was no longer different from D19 for females, and from D34 for males. Alternatively, this may also be a result of the response to the challenge experienced by the chickens at D27, including transport, exposure to low temperature, transient feed deprivation, vaccination and a change to a higher rearing density, but in fact there is no ultimate positive impact of OFH on BW at slaughter time. Moreover, in our conditions, the presence of hens eventually negatively impacted male chicken BW, but only for CH chickens at D56. In females, there was no effect of hatching conditions on the BW at D34 and D56, and the presence of hens eventually had a positive impact on OFH female chicken BW. These results were unexpected, but it is known that early stress induces sex-specific, immediate and life-long effects on the stress response, behaviour, sex hormones, and hypothalamic and blood gene expression in chickens (Madison et al., 2008; Elfwing et al., 2015; Foury et al., 2020), with the males being more reactive than the females. The

results observed in this study raise questions about the consequences of hatching conditions in the presence of a hen according to the sex of the chicks. It can be assumed that male chicks developed more fear and stress responses than females when placed in the presence of a hen, and this had negative effects on their growth until slaughter age for CH chicks. For male OFH chicks, in which the effect of hen presence on their growth was only observed during the growth phase, the communication between hens and embryonated eggs before hatching (Edgard et al, 2016) and with chicks at hatching that may have a more limited effect on their growth. This could even have had negative consequences on hatchability and mortality rates, but the sex of the chicks was not recorded at that time. The presence of hens with the female OFH chicks did not affect their performance and even had a beneficial effect on their growth at slaughter age. These differences observed between treatments and chick sexes for performance are not likely explained by a difference in proximity between hens and chicks, which was low in this experiment.

Health and Robustness

There were no effects of hatching conditions on health parameters (parasitic load, clinical signs, rate of mortality), even after exposure of chickens during their growth phase to an environmental and vaccine challenge. One limitation of the experiment is that it does not reflect the farm environment which may include an accumulation of stressors in a more complex health environment. An infectious challenge could test the potential benefits of these rearing conditions. However, the challenge used in this study could have accentuated the differences in the effects of hatching conditions on performance parameters between males and females, but we did not perform the unchallenged rearing conditions to assert this. The implantation of adult microbiota into

the chick digestive system by the presence of hens should be nevertheless beneficial for the maturation of the chick microbiota and gut immune system and still needs to be assessed. Altogether, on-farm hatching of certified broilers was a hatching system at least equivalent to the hatchery hatching system in this study. The possibility of adding the presence of a hen at chick start-up remains tricky. The health status of the hens was controlled to ensure that no pathogens were transmitted to the chicks. However, the presence of hens, categorised according to their behaviour, revealed deleterious effects on hatching rate, the appearance quality score and hatching mortality. So, the health status and behaviour of the hens are essential to ensure the health status and welfare of the chicks. Moreover, the effects of the hens' presence at hatching and during the chick start-up phase on performance interacted with the hatching condition and the sex of the chickens. To better study hen-egg/chick interaction, the sex effect could be better characterized by in ovo sexing. Further studies should be done to assess the effects of these hatching and chick-starting conditions, in the presence or absence of hens, on the implantation and maturation of the chicks' gut microbiota and mucosal immunity. New devices enabling interactions between hens and chicks should

601

602

603

604

605

606

583

584

585

586

587

588

589

590

591

592

593

594

595

596

597

598

599

600

Ethics approval

also be tested.

All experimental procedures were approved by the Ethics Committee COMETHEA POITOU-CHARENTES n°84 (APAFIS#24474-2020021816237418 v3) and carried out following current European legislation (EU Directive 2010/63/EU).

Author contributions

LAG, AB, CS, KG and AC designed the study with the help of CB. LAG, CB, AC and CS performed the experiment with the technical help of SC for the organisation of the experiment and AH for parasitic analyses. CB and LR collected the performance and health parameters. LAG analysed data with the help of AB and CB for the behaviour data. LAG, AB and CB wrote the paper with the help of KG and AC. All the authors reviewed and approved the manuscript.

Author ORCIDs

- 615 LG: https://orcid.org/0000-0001-7089-2196
- 616 AB: https://orcid.org/0000-0001-5647-1758
- 617 CB: https://orcid.org/0000-0003-1181-992X
- 618 CS: https://orcid.org/0000-0002-3480-6278
- 619 KG: https://orcid.org/0009-0005-6638-9404
- 620 AC: https://orcid.org/0000-0002-3410-6108

Acknowledgements

We are grateful to all the members of the RIMEL network whose shared thinking made the design of this study possible. We thank the staff of the poultry alternative breeding experimental unit (EASM, INRAE, 17700 Surgères, France, DOI: 10.15454/1.5572418326133655E12) for the development of the experimental set-up and the conduct of the experimentation. We are very grateful to the staff of the MOQA team (INRAE, 37380 Nouzilly, France) for their help during the experimentation. The manuscript has been professionally proofread.

630	Funding
631	This research was supported by a grant from INRAE, Department of Animal Physiology
632	and Livestock Systems for the RIMEL network.
633	Data and model availability statement
634	The datasets used during the current study are available on line:
635	https://doi.org/10.57745/6INVYL
636	Conflict of interest disclosure
637 638 639	The authors declare they have no conflict of interest relating to the content of this article.
640	References
641	Beauclercq S, Lefèvre A, Montigny F, Collin A, Tesseraud S, Leterrier C, Emond P,
642	Guilloteau LA (2019) A multiplatform metabolomic approach to characterize fecal
643	signatures of negative postnatal events in chicks: a pilot study. J Anim Sci
644	Biotechnol, 10, 21. https://doi.org/10.1186/s40104-019-0335-8
645	Broom LJ (2018) Gut barrier function: Effects of (antibiotic) growth promoters on key
646	barrier components and associations with growth performance. Poult Sci, 97,
647	1572-1578. https://doi.org/10.3382/ps/pey021
648	Broom LJ, Kogut MH (2018) The role of the gut microbiome in shaping the immune
649	system of chickens. Vet Immunol Immunopathol, 204, 44-51.
650	https://doi.org/10.1016/j.vetimm.2018.10.002
651	de Jong IC, van Riel J, Bracke MBM, van den Brand H (2017) A 'meta-analysis' of
652	effects of post-hatch food and water deprivation on development, performance

653	and	welfare	of	chickens.	PLoS	One,	12,	e0189350.
654	https://	/doi.org/10.1	371/jou	urnal.pone.01	89350			
655	de Jong IC,	Gunnink H,	van Ha	attum T, van F	Riel JW, Ra	aaijmakers	s MMP, 2	Zoet ES, van
656	den Br	rand H (201	19) Cor	mparison of p	erformanc	e, health	and wel	fare aspects
657	betwee	en commerc	cially h	oused hatche	ery-hatched	I and on-	farm hat	ched broiler
658	flocks.	Animal, 13,	1269-1	1277. https://d	loi.org/10.1	017/S175	51731118	3002872
659	de Jong IC,	van Hattum	T, van	Riel JW, De B	aere K, Ke	mpen I, C	ardinael	s S, Gunnink
660	H (202	20) Effects	of on-f	arm and trad	litional hat	ching on	welfare,	health, and
661	perforn	nance of	bro	iler chicke	ns. Pou	lt Sci,	99,	4662-4671.
662	https://	<u>/doi.org/10.1</u>	016/j.p	sj.2020.06.05	<u>2</u> .			
663	Du X, Qin F	P, Liu Y, Ar	nevor F	FK, Shu G, L	i D, Zhao	X (2022)	Effects	of Key Farm
664	Manag	ement Pra	ctices	on Pullets	Welfare-A	Review.	Animal	s, 12, 729.
665	https://	'doi: 10.3390	0/ani12	060729.				
666	Ecoantibio2	: plan natio	nal de	réduction des	risques d'	antibiorés	istance e	en médecine
667	vétérin	aire (2017-2	2021) -	- Available or	line at htt	ps://agric	ulture.go	uv.fr/le-plan-
668	ecoant	ibio-2-2017	-2021					
669	Edgar J, He	eld S, Jones	s C, Tr	oisi C (2016)	Influences	of mate	rnal care	on chicken
670	welfare	e. Animals (I	Basel),	6, 2. https://d	oi.org/10.3	390/ani60	10002	
671	Elfwing M, N	Nätt D, Goei	rlich-Ja	nsson VC, Pe	ersson M, F	ljelm J, Je	ensen P	(2015) Early
672	stress	causes sex	k-specit	ic, life-long o	changes in	behaviou	ır, levels	of gonadal
673	hormoi	nes, and g	gene e	xpression in	chickens.	PLoS C	One, 10	e0125808.
674	https://	doi.org/10.1	371/jou	urnal.pone.01	25808			
675	Fortun-Lamo	othe L, Colli	n A, Co	ombes S, Fer	chaud S, G	Germain K	, Guillote	∍au L, Gunia
676	M, Let	floc'h N, M	anoli (C, Montagne	L, Saviett	o D (202	23) Prind	cipes, cadre
677	d'analy	se et levier	s d'acti	on à l'échelle	de l'élevag	e pour un	e gestior	າ intégrée de

678	la santé chez les animaux monogastriques. INRAE Prod Anim, 35, 307-326.
679	https://doi.org/10.20870/productions-animales.2022.35.4.7225
680	Foury A, Collin A, Helbling JC, Leterrier C, Moisan MP, Guilloteau LA (2020)
681	Spontaneous intake of essential oils after a negative postnatal experience has
682	long-term effects on blood transcriptome in chickens. Sci Rep, 10, 20702.
683	https://doi.org/10.1038/s41598-020-77732-5
684	Giersberg M F, Poolen I, de Baere K, Gunnink H, van Hattum T, van Riel J W, de Jong
685	IC (2020). Comparative assessment of general behaviour and fear-related
686	responses in hatchery-hatched and on-farm hatched broiler chickens. Appl Anim
687	Behav Sci, 232, 105100. https://doi.org/10.1016/j.applanim.2020.105100
688	Giersberg MF, Molenaar R, de Jong IC, Souza da Silva C, van den Brand H, Kemp B,
689	Rodenburg TB (2020) Effects of hatching system on the welfare of broiler
690	chickens in early and later life. Poult Sci, 100, 100946.
691	https://doi.org/10.1016/j.psj.2020.12.043
692	Guinebretière M, Puterflam J, Keïta A, Réhault-Godbert S, Thomas R, Chartrin P,
693	Cailleau-Audouin E, Coudert E, Collin A (2022) Storage temperature or thermal
694	treatments during long egg storage duration influences hatching performance
695	and chick quality. Front Physiol, 13, 852733.
696	https://doi.org/10.3389/fphys.2022.852733
697	Hewlett SE, Nordquist RE (2019) Effects of maternal care during rearing in White
698	Leghorn and Brown Nick Layer Hens on cognition, sociality and fear. Animals
699	(Basel), 9, 454. https://doi.org/10.3390/ani9070454
700	Hollemans MS, de Vries S, Lammers A, Clouard C (2018) Effects of early nutrition and
701	transport of 1-day-old chickens on production performance and fear response.
702	Poult Sci, 97, 2534-2542. https://doi.org/10.3382/ps/pey106

703	Jessen CT, Foldager L, Riber AB (2021a) Effects of hatching on-farm on behaviour, first
704	week performance, fear level and range use of organic broilers. Appl Anim Behav Sci,
705	238,105319. https://doi.org/10.1016/j.applanim.2021.105319
706	Jessen CT, Foldager L, Riber AB (2021b) Effects of hatching on-farm on performance
707	and welfare of organic broilers. Poult Sci, 100, 101292.
708	https://doi.org/10.1016/j.psj.2021.101292
709	Kumar S, Chen C, Indugu N, Werlang GO, Singh M, Kim WK, Thippareddi H (2018)
710	Effect of antibiotic withdrawal in feed on chicken gut microbial dynamics,
711	immunity, growth performance and prevalence of foodborne pathogens. PLoS
712	One, 13, e0192450. https://doi.org/10.1371/journal.pone.0192450
713	Madison FN, Jurkevich A, Kuenzel WJ (2008) Sex differences in plasma corticosterone
714	release in undisturbed chickens (Gallus gallus) in response to arginine vasotocin
715	and corticotropin releasing hormone. Gen Comp Endocrinol, 155, 566-573.
716	https://doi.org/10.1016/j.ygcen.2007.08.014
717	Meijerink N, Kers JG, Velkers FC, van Haarlem DA, Lamot DM, de Oliveira JE, Smidt
718	H, Stegeman JA, Rutten VPMG, Jansen CA (2020) Early life inoculation with
719	adult-derived microbiota accelerates maturation of intestinal microbiota and
720	enhances NK cell activation in broiler chickens. Front Vet Sci, 7, 584561.
721	https://doi.org/10.3389/fvets.2020.584561
722	Perré Y, Wauters A-M, Richard-Yris M-A (2002) Influence of mothering on emotional
723	and social reactivity of domestic pullets. Appl Anim Behav Sci, 75, 133-146.
724	https://doi.org/10.1016/S0168-1591(01)00189-7
725	Plata G, Baxter NT, Susanti D et al. Growth promotion and antibiotic induced metabolic
726	shifts in the chicken gut microbiome (2022) Commun Biol, 5, 293.
727	https://doi.org/10.1038/s42003-022-03239-6

- 728 Richard-Yris MA, Leboucher G (1987) Responses to successive test of induction of
- maternal behaviour in hens. Behav Processes, 15, 17-26.
- 730 https://doi.org/10.1016/0376-6357(87)90030-1
- 731 Shimmura T, Kamimura E, Azuma T, Kansaku N, Uetake K, Tanaka T (2010) Effect of
- broody hens on behaviour of chicks. Appl Anim Behav, 126, 125-133.
- 733 https://doi.org/10.1016/j.applanim.2010.06.011
- Souza da Silva C, Molenaar R, Giersberg MF, Rodenburg TB, van Riel JW, De Baere
- K, Van Dosselaer I, Kemp B, van den Brand H, de Jong IC (2021) Day-old chicken
- quality and performance of broiler chickens from 3 different hatching systems.
- 737 Poult Sci, 100, 100953. https://doi.org/10.1016/j.psj.2020.12.050
- Tona K, Bamelis F, De Ketelaere B, Bruggeman V, Moraes VM, Buyse J, Onagbesan
- O, Decuypere E (2003) Effects of egg storage time on spread of hatch, chick
- 740 quality, and chick juvenile growth. Poult Sci, 82, 736-741.
- 741 https://doi.org/10.1093/ps/82.5.736
- van de Ven LJ, van Wagenberg AV, Groot Koerkamp PW, Kemp B, van den Brand H
- 743 (2009) Effects of a combined hatching and brooding system on hatchability, chick
- weight, and mortality in broilers. Poult Sci, 88, 2273-2279.
- 745 https://doi.org/10.3382/ps.2009-00112
- van der Wagt I, de Jong IC, Mitchell MA, Molenaar R, van den Brand H (2020) A review
- on yolk sac utilization in poultry. Poult Sci, 99, 2162-2175.
- 748 https://doi.org/10.1016/j.psj.2019.11.041
- Volf J, Polansky O, Varmuzova K, Gerzova L, Sekelova Z, Faldynova M, Babak V,
- 750 Medvecky M, Smith AL, Kaspers B, Velge P, Rychlik I (2016) Transient and
- prolonged response of chicken cecum mucosa to colonization with different gut

752 microbiota. PLoS One, 11, e0163932.

753 https://doi.org/10.1371/journal.pone.0163932